Comptroller's Handbook

Safety and Soundness

Capital Adequacy

Asset Quality (A)

Management (M)

Earnings (E)

Liquidity (L)

Sensitivity to **Market Risk**

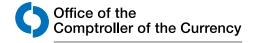
Other Activities (0)

Liquidit

Version 1.0, June 201 12

Version 1.1, August 16, 2021

This document and any attachments are replaced by version 1.2 of the booklet of the same title published May 2023.



Contents

Introduction	1
Background	1
Definition	3
Importance of Liquidity Management	3
Sources of Liquidity	4
Evandam antala	(
Fundamentals	
Contribution of Balance-Sheet Structure to Liquidity Risk	
Operating LiquidityAsset-Based Liquidity Sources	
Cash Flows	
Pledging of Assets	
Liquidation of Assets	
Securitization of Assets.	
Liability-Based Liquidity Sources	
Retail DepositsBorrowed Funds	12
Democial Listing Consider	12
Deposit Listing ServicesBrokered Deposits	13
Funding From the Financial Markets	14
Risks Associated With Liquidity	13
Credit Risk	13
Interest Kate Kisk	10
Price Risk	16
Operational Risk	1 /
Compliance Risk	1 /
Strategic Risk	18
Risks Associated With Liquidity Credit Risk Interest Rate Risk Price Risk Operational Risk Compliance Risk Strategic Risk Reputation Risk	19
Risk Management	
Corporate Governance	
Policies, Procedures, and Limits	
Liquidity Risk Measurement, Monitoring, and Reporting Systems	
Intraday Liquidity Management	
Funding Diversification	
Cushion of Highly Liquid Assets	
Contingency Funding Plans	
Internal Controls	
Liquidity Coverage Ratio.	
High-Quality Liquid Assets	
HQLA Operational Requirements	
HQLA Amount	
Total Net Cash Outflows	
Maturity Mismatches	
mainty minimuones	

Derivatives	41
Operational Deposits	
LCR Management	
Policies and Procedures	
LCR Shortfall	44
Net Stable Funding Ratio	44
Available Stable Funding	
Required Stable Funding	46
Encumbered Assets	46
Derivatives	46
NSFR Remediation	47
Examination Procedures	48
Scope	48
Quantity of Risk.	50
Quality of Risk Management	54
Conclusions	61
Supplemental Examination Procedures	
Liquidity Coverage Ratio Examination Procedures	
Net Stable Funding Ratio Examination Procedures	69
Appendixes	72
Appendix A: Brokered Deposit Use and Restrictions (Law: 12 USC 1831f,	, 12
Regulation: 12 CFR 337.6)	72
Regulation: 12 CFR 337.6)	72 73
Appendix B: Example—Bank Projected Sources and Uses Statement	
Appendix C: Example—Bank Liquidity Gap Report	
Appendix D: Examples of Liquidity Stress Events, Triggers, and	,,,,,,,,
Monitoring Items or Reports	78
Appendix E: Example—Bank Liquidity Contingency Funding Scenarios	80
Appendix F: Example—Problem Bank—Balance Sheet Trend Report	82
Appendix G: Example—Problem Bank—Summary of	
Available Liquidity Report	83
Appendix H: Example—Problem Bank—Cash Flow Trend Report	
Appendix I: Abbreviations	
References	88
Table of Undates Since Publication	90

Introduction

The Office of the Comptroller of the Currency's (OCC) *Comptroller's Handbook* booklet, "Liquidity," is prepared for use by OCC examiners in connection with their examination and supervision of national banks, federal savings associations, and federal branches and agencies of foreign banking organizations (collectively, banks). Each bank is different and may present specific issues. Accordingly, examiners should apply the information in this booklet consistent with each bank's individual circumstances. When it is necessary to distinguish between them, national banks, federal savings associations, and covered savings associations are referred to separately. (Updated in version 1.1)

This booklet provides information to examiners on assessing the quantity of liquidity risk exposure and the quality of liquidity risk management. The sophistication of a bank's liquidity management process depends on its business activities and appetite for risk, as well as the overall level of liquidity risk. A well-managed bank, regardless of size and complexity, identifies, measures, monitors, and controls its exposure to liquidity risk in a timely and comprehensive manner. This booklet provides examiners with supplemental procedures for further analyzing the quantity of liquidity risk and quality of liquidity risk management. The expanded procedures in this booklet are for use when review extends beyond the core assessment in the "Community Bank Supervision," "Federal Branches and Agencies Supervision," and "Large Bank Supervision" booklets of the Comptroller's Handbook. Examiners should refer to the "Bank Supervision Process" booklet of the Comptroller's Handbook for CAMELS rating system information and assessment factors. Additional guidance, particularly for those examiners responsible for examining large and internationally active banks, is provided in the September 2008 "Principles for Sound Liquidity Risk Management and Supervision," issued by the Basel Committee on Banking Supervision (BCBS)² and formally adopted by the OCC and other U.S. banking regulatory agencies in that same year. (Updated in version 1.1)

Background

Traditionally, banks have relied on local retail deposits (transaction and savings accounts) to support asset growth. Most retail deposit balances are federally insured, stable, and relatively inexpensive. Funding dynamics at community, midsize, and large banks, however, have

¹ Generally, references to "national banks" throughout this booklet also apply to federal branches and agencies of foreign banking organizations unless otherwise specified. Refer to the "Federal Branches and Agencies Supervision" booklet of the *Comptroller's Handbook* for more information regarding applicability of laws, regulations, and guidance to federal branches and agencies. Certain federal savings associations may make an election to operate as a covered savings association (CSA). For more information, refer to OCC Bulletin 2019-31, "Covered Savings Associations Implementation: Covered Savings Associations" and 12 CFR 101, "Covered Savings Associations." (Footnote added in version 1.1)

² The BCBS consists of senior representatives of bank supervisory authorities and central banks in Argentina, Australia, Belgium, Brazil, Canada, China, France, Germany, Hong Kong Special Administrative Region, India, Indonesia, Italy, Japan, Luxembourg, Mexico, the Netherlands, Russia, Saudi Arabia, Singapore, South Africa, South Korea, Spain, Sweden, Switzerland, Turkey, the United Kingdom, and the United States. It usually meets at the Bank for International Settlements in Basel, Switzerland, where its permanent secretariat is located.

evolved over time. Technological advances in the delivery of financial products and services, the removal of interstate banking restrictions, and the deregulation of interest rates paid on deposit accounts changed both depositor and banker behavior. Legislative reforms were intended to give depository institutions the tools to compete with other market participants for deposits, but they also increased competition among the banks themselves. The combination of these reforms and technological advances also made it easier for depositors, looking for better returns on their money, to leave their local markets. Consequently, in some cases, retail bank deposit growth did not keep pace with asset growth. Some banks became reliant on alternative deposit, nondeposit, and off-balance-sheet funding sources to cover the shortfall in traditional retail deposit funding.

Changes in technology, product innovation, and funding dynamics create new challenges for liquidity managers. Intense competition and declining customer loyalty increase the rate sensitivity of traditional retail deposits. As banking customers are now using deposit accounts more as transaction vehicles than savings vehicles, thereby maintaining lower average excess balances, bankers can no longer rely upon historically inelastic depositor behavior. Thus, the reliance on alternative sources of funding from the wholesale and brokered markets exposes banks to more rate and liquidity sensitivity than the reliance on traditional retail deposits did. Moreover, many banks have increased their use of products with embedded optionality on both sides of the balance sheet, which makes it more challenging to manage the corresponding eash flows. It is important for liquidity risk management systems to keep pace with these changes and added complexities. (Updated in version 1.1)

Given these changes in funding dynamics, liquidity management can be complex and warrant robust risk management. To effectively identify, measure, monitor, and control liquidity risk exposure, well-managed banks supplement traditional liquidity risk measures such as static-balance-sheet ratios with more prospective analyses. Examiners should have, at a minimum, a sound understanding of a bank's (Updated in version 1.1)

- projected funding sources and needs under a variety of market conditions.
- net cash flow and liquid asset positions given planned and unplanned balance sheet changes.
- projected borrowing capacity under stable conditions and under adverse scenarios of varying severity and duration.
- highly liquid asset³ and collateral position, including the eligibility and marketability of such assets under a variety of market environments.
- vulnerability to rollover risk.⁴
- funding needs for unfunded commitments over various time horizons.

³ "Highly liquid asset" is defined as the sum of U.S. Treasury and agency securities and excess reserves at the Federal Reserve. (Footnote updated in version 1.1)

⁴ Rollover risk is the risk that a bank is unable to renew or replace funds at reasonable costs when they mature or otherwise come due.

• projected funding costs, as well as earnings and capital positions under varying rate scenarios and market conditions.

Definition

Liquidity is a bank's capacity to readily meet its cash and collateral obligations at a reasonable cost. Maintaining an adequate level of liquidity depends on the bank's ability to efficiently meet both expected and unexpected cash flows and collateral needs without adversely affecting either daily operations or the financial condition of the bank. A bank's liquidity exists in its assets readily convertible to cash, net operating cash flows, and its ability to acquire funding through deposits, borrowings, and capital injections.

By definition, liquidity risk is the risk that a bank's financial condition or overall safety and soundness is adversely affected by an inability (or perceived inability) to meet its obligations. A bank's obligations, and the funding sources used to meet them, depend significantly on its business mix, its balance sheet structure, and the cash flow profiles of its on- and off-balance-sheet obligations. In managing their cash flows, banks confront various situations that can give rise to increased liquidity risk. These include funding mismatches, market constraints on the ability to convert assets into cash or accessing sources of funds (i.e., market liquidity), and contingent liquidity events. Changes in economic conditions or exposure to credit, market, operational, legal, and reputation risks also can affect a bank's liquidity risk profile and should be considered in the assessment of liquidity and asset or liability management.

In assessing a bank's liquidity position, examiners should consider a bank's access to funds as well as its cost of funding. Depending on the current interest rate and competitive environments, undue reliance on wholesale or market-based funding may increase a bank's cost structure. The cost of acquiring or renewing such funding is purely market-driven, as opposed to rates paid on retail deposits, which may be set at management's discretion within the parameters of local and national market conditions. Rising or high funding costs, especially in comparison to peer and market rates, is a sign of potential liquidity problems.

Importance of Liquidity Management

(Section updated in version 1.1)

Liquidity is the lifeblood of any institution, but it is particularly crucial to highly leveraged entities such as banks. More broadly, the financial crisis beginning in 2008 demonstrated how liquidity problems and risks can be transmitted throughout the entire financial system. For all banks, the repercussions of insufficient liquidity can be immediate and dire. Therefore, liquidity risk management should be fully integrated into the bank's risk management processes.

The OCC expects all banks to manage liquidity risk with sophistication equal to the risks undertaken and complexity of exposures. Critical elements of sound liquidity risk management include⁵

- effective corporate governance consisting of oversight by the board of directors and active involvement by management in an institution's control of liquidity risk.
- appropriate strategies, policies, procedures, and limits used to mitigate liquidity risk.
- comprehensive liquidity risk measurement and monitoring systems (including assessments of the current and prospective cash flows or sources and uses of funds) that are commensurate with the complexity and business activities of the bank.
- active management of intraday liquidity and collateral.
- an appropriately diverse mix of existing and potential future funding sources.
- adequate levels of highly liquid marketable securities, with no legal, regulatory, or operational impediments, that can be used to meet liquidity needs in stressful situations.
- comprehensive contingency funding plans (CFP) sufficient to address potential adverse liquidity events and emergency cash flow needs.
- internal controls and internal audit processes sufficient to determine the adequacy of the institution's liquidity risk management process.

Sources of Liquidity

(Section updated in version 1.1)

Structural changes in banks' deposit bases have prompted banks to take advantage of improved access to wholesale and market-based funding sources. Examples of alternative funding sources include federal funds lines, repurchase agreements (repos), correspondent bank lines, Federal Home Loan Bank (FHLB) advances, internet deposits, deposit-sharing arrangements, and brokered deposits. Access to these sources enables banks to meet funding needs while still maintaining adequate funding diversification. Funds from the wholesale markets can be accessed at a variety of tenors that provide greater flexibility to manage bank cash flows and liquidity needs.

On the other hand, too much reliance on wholesale and market-based funding sources elevates a bank's liquidity risk profile. Management teams who are unfamiliar with wholesale funding markets may become overly complacent during stable economic times. Funding through alternative sources exposes banks to the heightened interest-rate and credit sensitivity of these funds providers. Providers of wholesale funding often require a bank's more liquid assets as collateral, which may impair the overall liquidity of a bank's asset base. Further, if that collateral becomes less liquid, or its value becomes uncertain, wholesale funds providers may be unwilling to extend or roll over funding at maturity. A bank's financial condition as well as market or systemic events unrelated to the bank may adversely affect the cost to a bank to acquire funds or its ability to access the wholesale markets. As a bank's reliance on wholesale and market-based funding increases, so should the quality of liquidity

⁵ For more information, refer to OCC Bulletin 2010-13, "Liquidity: Final Interagency Policy Statement on Funding and Liquidity Risk Management." (Footnote added in version 1.1)

risk management. Periodic assessments of a bank's exposure to changes in market conditions are important for maintaining risk management systems commensurate with the bank's risk.

Asset sales and securitization are also important sources of bank liquidity. Banks of all sizes have increased the use of asset sales and securitization to access alternative funding sources, manage concentrations, improve financial performance ratios, and more efficiently meet customer needs. Some of these transactions, however, carry explicit recourse provisions within contractual documents, as well as the potential implied recourse associated with a bank's desire to maintain access to future funding by repurchasing or otherwise supporting securitizations that exhibit performance problems. As a result, examiners should be aware of situations in which banks might overestimate the risk transfer of sales and securitization or may underestimate the commitment and resources required to manage this process effectively. Such mistakes may lead to highly visible problems during the life of a transaction that could impair future access to the secondary markets. A bank's role and level of involvement in asset sales and securitization activities determine the degree of risk to which it is exposed.

Off-balance-sheet positions can serve as both a source of liquidity and a potential, sometimes unexpected, drain on liquidity. Banks with a substantial amount of unfunded loan commitments may be required to fund such obligations unexpectedly and on short notice. Other off-balance-sheet commitments, such as legally binding and nonlegally binding support for securitizations, asset-backed commercial paper conduits, and other market-based funding vehicles, can affect a bank's liquidity position. In addition, collateral required for covering adverse mark-to-market changes in derivative hedging and trading activities may reduce the stock of liquid assets. Often, the fulfillment of nonlegally binding off-balance-sheet commitments is necessary to preserve the bank's reputation, as well as to allow a bank continued access to that segment of the financial markets. On the other hand, off-balance-sheet activities may provide additional sources for liquidity. Banks can supplement their liquidity position by maintaining lines of credit with correspondent banks or their respective FHLB. Sound liquidity management includes the analysis of and planning for the operational and contingent sources and uses of funds associated with off-balance-sheet activities.

⁶ Recourse represents the right of the investor to seek payment from the originator.

Fundamentals

(Section updated in version 1.1)

Managing liquidity involves estimating present and future cash needs and providing for those needs in the most cost-effective way possible. Banks obtain liquidity from both sides of the balance sheet, as well as from off-balance-sheet activities. A manager who attempts to control liquidity solely by adjustments on the asset side is potentially ignoring less costly sources of liquidity. Conversely, focusing solely on the liability side or depending too heavily on purchased wholesale funds can leave a bank vulnerable to market conditions and influences beyond its control. Effective liquidity managers consider the array of available sources when establishing and implementing their liquidity plans.

Examiners should assess bank management's understanding of the sensitivities of the bank's funds providers, the funding instruments the bank uses, the relationship of funding costs to asset yields, and any market or regulatory constraints on funding. Specifically, examiners should assess how management maintains an understanding of the volume, mix, pricing, cash flows, and risk exposures stemming from the bank's assets and liabilities, as well as other available sources of funds and potential uses of excess cash flow. Examiners should also determine how management identifies risks arising from concentrations in funding sources.

A bank's liquidity and liquidity risk profile can change quickly, and these changes may occur outside of management's control. In fact, the adequacy of a bank's liquidity position can be affected by a bank's operating environment or by the market's perception of that bank. A bank's liquidity position may be adequate under certain operating environments yet be insufficient under adverse environments. This is particularly true for a bank that is heavily reliant on wholesale or market-based funding sources. During some adverse operating environments, a bank may see a considerable decline in the availability of funding, an increased need for funds, or a dramatic change in the timing of fund inflows or outflows. Therefore, it is critical for managers to determine the adequacy of liquidity under numerous adverse environments.⁷

Key factors that increase a bank's liquidity risk include poor asset quality, high cash-flow volatility, low levels of liquid assets, high or rising funding costs when compared with the assets they fund, concentrations in funding sources, and dependence on credit- and rate-sensitive providers. Effective liquidity management entails the following elements:

- Management of operating liquidity: On an ongoing basis, assessing a bank's current and expected future needs for funds, and ensuring that sufficient funds or access to funds exists to meet those needs at the appropriate time.
- **Management of contingent liquidity:** Providing for an adequate cushion to meet unanticipated cash flow needs that may range from high-probability and low-impact

⁷ For more information, refer to the "Contingency Funding Plans" section of this booklet. (Footnote added in version 1.1)

events that could occur in daily operations to low-probability and high-impact events that occur less frequently but may significantly affect a bank's safety and soundness.

A bank's liquidity needs depend significantly on the balance-sheet structure, product mix, and cash flow profiles of both on- and off-balance-sheet obligations. External events and internal financial and operating risks (interest rate, credit, operational, compliance, and reputation risks) can influence a bank's liquidity risk.

Bank-specific factors that could affect the bank's liquidity risk include

- deterioration in asset quality,
- events that affect public reputation or market perception (e.g., accounting scandals, adverse consumer or market events),
- deteriorating earnings performance,
- downgrade in a credit rating,
- aggressive balance-sheet growth, and
- breakdowns in internal systems or controls (fraud).

External factors or events that could affect a bank's liquidity risk include

- geographical—deteriorating local economic conditions,
- systemic—major changes in national or global economic conditions or dislocations in financial markets,
- financial sector—financial scandal or failure of major firms affecting public confidence,
- market-oriented—price volatility of certain types of assets in response to market events, and
- operational—disturbances to payment and settlement systems or local natural disasters.

Contribution of Balance-Sheet Structure to Liquidity Risk

Examiners should evaluate the cash flow characteristics, structure, and stability of each major asset and liability category to determine the effect on operating and contingent liquidity. This evaluation, combined with an assessment of the interrelationship of these asset and liability accounts, provides the basis for determining the quantity of liquidity risk. (Updated in version 1.1)

The cash flow volatility of assets and how quickly assets can be converted to cash without incurring unacceptable loss form the basis for evaluating the liquidity contained in a bank's asset base. Several factors influence this evaluation, including the credit, interest rate, and price risk profiles of the assets, as well as the accounting treatment. Figure 1 illustrates the primary assets found on a bank's balance sheet and their relative contribution to meeting a bank's liquidity needs. (Updated in version 1.1)

Portfolio Loans Money Market Held for Sale-Assets Active Bank Program U.S. Govt. and Bank-Owned GSE-Guaranteed **GSE Securities** Loans Real Estate **Most Liquid** Least Liquid Private Label. Portfolio Loans-A Securities Fed Funds Sold Lower-Rated No Active Securities Program Banks Repos Secondary BOLI or Commercial Market Loans Paper Held for Sale

Figure 1: Asset Contribution to Meet Liquidity Needs (Sell or Pledge)

Note: GSE stands for government-sponsored enterprise. BOLI stands for bank-owned life insurance.

Funding stability of liabilities and the ability to renew or replace liabilities at favorable terms form the basis for assessing the liquidity risk in a bank's liabilities. The stability of a bank's liabilities depends on many factors, including the level of deposit insurance, the degree of credit-risk sensitivity to the bank, and the level of market interest-rate sensitivity. Table 1 illustrates the primary liabilities on a bank's balance sheet and the relative sensitivity of those funding sources to both interest rate and credit risk.

Table 1: Liability Sensitivity

	more dening ereals content vity				
	1 10130 3	11: 15:15			
	Insured Retail Deposits	Uninsured Retail Deposits			
	Retail Demand Deposits	Retail Demand Deposits			
	Retail Savings Deposits	Retail Savings Deposits			
	Insured Retail Deposits and	Uninsured Interest-Bearing Deposits			
₹	Borrowings	and Unsecured Borrowings			
increasing Kate Sensitivity	Money Market Deposit Accounts	Unsecured Borrowings			
n n	Negotiable Order of Withdrawal	Commercial Paper			
are	Accounts	Eurodollar Deposits			
צ	Certificates of Deposit	Brokered Deposits			
	Collateralized Borrowings				
20	Commercial Demand Deposits				
5	Secured Public Funds				
=	Internet Deposits				
•	Brokered Deposits				

Increasing Credit Sensitivity

Banks with large mismatches between liability maturities and asset maturities have greater earnings exposure to changes in interest rates. Changes in market conditions are often unpredictable and sometimes severe. These changes can make it difficult for a bank to secure funds, retain additional funding, and manage the maturity of its funding structure.

Banks that manage liquidity predominantly with liabilities, particularly volatile funding sources, warrant more robust planning, strategies, and management oversight than banks that manage liquidity by relying principally on assets. In banks that manage liquidity predominantly with liabilities, the interrelationship between liabilities and the assets they fund is critical for sound liquidity risk management. For example, banks that depend heavily on volatile liabilities with high rollover risk generally need a higher level of support from liquid assets. Banks that rely on volatile liabilities to fund assets that are less liquid generally exhibit lower credit quality or produce less predictable cash flows and possess higher liquidity risk profiles. Such banks would typically warrant well-established funding strategies, such as back-up liquidity lines, contingent calls on equity capital, or a countervailing large, high-quality securities portfolio. These banks face the risk that asset cash flows decline at the same time as liabilities mature and roll out of a bank. In addition, if assets with higher credit risk lead to credit quality deterioration and impair a bank's financial condition, some credit-sensitive funding providers may reduce or eliminate their funding to a bank. (Updated in version 1.1)

Operating Liquidity

A key building block in managing liquidity risk is the estimation of cash inflows (sources of funds) and outflows (uses of funds) for each significant balance-sheet account, given a specific time period. For any given time period, assets and liabilities can have either a net positive or negative impact on cash flows. Specific period aggregate funding mismatches can result in the bank lacking sufficient capacity to fund obligations in the normal course of business (funding gap). Effective management and control of the liquidity risk stemming from funding gaps depends heavily on the use of operational cash flow projections and the reasonableness and accuracy of the assumptions that are applied. Bank-specific factors that affect the development of cash flow assumptions include the following:

- Deteriorating asset quality
- Highly volatile or unpredictable asset amortization (prepayments), nonmaturity deposits, off-balance-sheet commitments (lines or letters of credit), and other estimated cash flows.
- Unexpected fluctuations in loan demand or deposit balances.
- Unanticipated new business due to poor management reporting or communication. (Updated in version 1.1)
- The inability of permanent takeout lenders to perform as expected.

Developing multiple scenarios is an effective way to fully assess the impact of these factors on funding gaps and cash flow projections. These scenarios should include institution-specific risk (e.g., the risk of a credit rating downgrade), market risks such as a market-driven liquidity crisis, and a combination of the two. (Updated in version 1.1)

Funding mismatches can expose a bank to significant liquidity risk that can be exacerbated by unexpected fluctuations in cash flows under both normal business conditions and stressful contingent events, including swings in collateral required to support off-balance-sheet derivative contracts. By estimating and reporting future balance-sheet cash flows, management can identify periodic funding mismatches and cash flow shortfalls and excesses. This allows bank management to take steps to generate funds from a bank's asset base or to obtain or attract additional liabilities before actual cash flow mismatches occur.

Asset-Based Liquidity Sources

Liquidity managers may look toward a bank's assets as a source for primary (operating liquidity) and secondary (contingent liquidity) funding. Asset-based liquidity sources include cash flows stemming from a bank's various asset classes, the use of assets as collateral for a variety of funding alternatives, or the securitization or liquidation of assets for cash.

Cash Flows

The primary source of funding stemming from a bank's asset base is the periodic principal and interest cash flow produced by the loan and investment securities portfolios. The cash flow schedules of a bank's assets can be based on the assets' contractual maturity and are predictable and expected, or they may be adjusted by contractual options afforded to the counterparty and occur unexpectedly. A significant impact on a bank's liquidity position typically occurs when counterparties do not pay according to their contractual requirements because of credit problems or other issues.

Pledging of Assets

Banks routinely pledge various types of assets to secure borrowings or line commitments. Secured or collateralized borrowings generally are more reliable sources of liquidity and are generally lower cost when compared with unsecured funding sources. Secured stand-by commitments are also a common form of liquidity provided by the pledging of assets. Common providers of secured funding are the FHLBs, the Federal Reserve discount window, and broker-dealers (repurchase agreements).

While pledging provides a lower cost and a more stable alternative to unsecured borrowings, it is important for banks to carefully manage the amount of assets available for pledging. A bank should have the ability to calculate all of its collateral positions, including the value of assets currently pledged relative to the amount of security required and unencumbered assets available to be pledged. A bank's level of available collateral should be monitored by legal entity, jurisdiction, and currency exposure. Furthermore, systems should be capable of monitoring shifts between intraday and overnight, or term collateral usage. (Updated in version 1.1)

Although secured funding providers are less sensitive to a bank's condition and performance than unsecured creditors, credit risk exposure has a significant impact on the ultimate liquidity provided by pledged bank assets. In addition, changes in the following factors may

affect counterparty collateral requirements and may force a bank to increase the amount of assets necessary to secure funding: (Updated in version 1.1)

- The credit quality, underwriting, or performance of pledged loans
- The liquidity or market value of pledged assets
- The bank's financial condition
- Collateral margin requirements
- The counterparty advance rates on various types of collateral
- The amount of borrowings or collateral pledged when compared with the overall size of the bank (e.g., total assets, total loans)
- Regulatory actions against the bank.

Liquidation of Assets

Banks obtain funds by reducing or liquidating assets. Most banks incorporate asset liquidation into their ongoing management of operating liquidity. They also use the potential liquidation of a portion of their assets (generally, a portion of their loan or investment portfolio) as a contingent liquidity source under adverse liquidity circumstances. Unencumbered, marketable assets with a low interest-rate and price-risk profile are effective as a contingent liquidity source. The sale of less liquid assets usually requires a bank to engage in an active and ongoing sales program to achieve efficient transactions and favorable market pricing, which limits availability during times of stress. (Updated in version 1.1)

Securitization of Assets

Asset securitization is another method that some banks use to fund their activities. Securitization involves the transformation of on-balance-sheet loans (e.g., auto, credit card, commercial, student, home equity, and mortgage) into packaged groups of loans in various forms that are subsequently sold to investors. Depending on the business model employed, securitization proceeds can be a material source of ongoing funding and a significant tool for meeting future funding needs. However, for banks that have not previously used securitization as a funding tool, the operational hurdles for securitization may mean significant delays in obtaining funds. In addition, a bank without experience in using securitization may find that its underwriting and administrative policies and procedures do not meet market requirements or expectations. In addition, banks' securitization structures and activities must adhere to all applicable accounting and regulatory requirements. Securitization activities are sometimes complex, warranting strong risk management. If a bank relies significantly on securitization as a liquidity source, refer to the "Asset Securitization" booklet of the Comptroller's Handbook (national banks) and Office of Thrift Supervision Examination Handbook section 221, "Asset-Backed Securitization" (federal savings associations), for more information on how to examine these activities. The examination of securitization activities should be closely coordinated with the assessment of liquidity risk. (Updated in version 1.1)

Liability-Based Liquidity Sources

Liability funding sources are typically characterized as retail or wholesale. Banks distinguish between retail and wholesale funding because the two sources of funding have different sensitivities to credit risk and interest rates and react differently to changes in economic conditions and the financial condition of a bank.

Retail Deposits

Retail deposits from consumers and small businesses are often important and relatively stable sources of funds for banks. In many instances, the decision made by consumers and business owners to deposit funds in a bank is driven by service and relationship factors, and not merely by the rate of return. Banks focusing on retail deposit generation can build a more diversified and stable funding base, one that is less sensitive to changes in market interest rates and a bank's financial condition. The protection afforded by Federal Deposit Insurance Corporation (FDIC) deposit insurance also provides insured banks with an advantage over other money market participants. During times of bank stress, insured depositors have proven to be a bank's most reliable funding source and, therefore, play an integral role in mitigating liquidity risk during crisis scenarios. Banks can generate interest-bearing retail deposits more quickly by offering interest rates significantly higher than local and national market levels. However, they risk substantially increasing their funding costs if existing customers switch their relationships to the new, higher-cost deposit products. In addition, any new funds generated by high interest rate deposits may prove highly rate-sensitive, requiring a bank to match market rates to retain the funding. Noninterest costs can also be substantial. Costs from generating a large volume of new accounts can include personnel, advertising, and operating costs, as well as the costs associated with branch expansion.

Public or municipal deposits are another source for bank funding. Although similar to retail deposits, public deposits are usually in larger denominations, often placed by a professional money manager or through a bidding process, and may require collateral in the form of high-quality investment securities. A bank may have existing financial relationships with local municipalities that give the bank a competitive advantage in attracting deposit accounts. Nonetheless, public funds are generally more sensitive to interest rates than retail deposits and often have competitive rates at placement and subsequent rollover dates. Municipalities have a fiduciary responsibility for the safe placement of funds and typically are mandated to place funds only in banks that are sufficiently capitalized and in otherwise sound financial condition. Therefore, public funds are also more sensitive to the financial condition of the depository and may react to a bank's negative press or deteriorating financial condition more rapidly than retail depositors. The sensitivities of public-funds providers are important considerations in banks' operational and contingency planning activities. Public funds have become more complex over time. (Updated in version 1.1)

Borrowed Funds

A bank can also generate funds through borrowings from various counterparties. Borrowed funds include secured and unsecured debt obligations across the maturity spectrum. In the

short term, borrowed funds include purchased federal funds (fed funds) and securities sold under agreements to repurchase (repos). Longer-term borrowed funds include various types of collateralized loans and the issuance of corporate debt. Depending on their contractual characteristics and the behavior of funds providers, borrowed funds vary in maturity and availability because of their sensitivity to the perceived risk of the bank, general trends in interest rates, and other market factors.

When a bank that relies on borrowed funds for ongoing or contingent funding, it is important for bank management to understand the credit standards of the entities lending to it. Bank management typically determines the credit policies of key funds providers and uses that information to estimate the amount of funding that would be available to a bank as its financial condition changes. This is an integral part of planning for funding contingencies. Some funds providers may be less sensitive to the financial condition of a bank since the lenders are primarily focused on the quality and liquidity of collateral and are looking to the pledged assets to ensure repayment. However, other funds providers, including sellers of overnight funds and the FHLBs, usually have credit policies that lead them to require alternative or additional collateral if the actual or perceived condition of the bank begins to deteriorate. Funds providers might also freeze or reduce funding provided to a bank that is experiencing a deteriorating financial condition. (Updated in version 1.1)

Deposit Listing Services

A bank may use a national deposit listing service to raise both time and money market deposits. This source of funding can be convenient and usually involves minimal noninterest costs. A bank can also tailor the tenor of listed deposits to meet its funding needs. However, it is sometimes difficult to control the volume of funds generated from listing services. Further, funds generated from these sources tend to be more rate-sensitive than deposits raised locally because the relationship with the depositor is based principally on the offering rate. Funding strategies that incorporate deposit listing services should be complemented with risk management systems to control associated risks. Because the depositor relationship with a bank is motivated primarily through rates paid, deposits obtained through the use of a listing service have behavioral characteristics similar to deposits gathered through a broker. However, they generally do not meet the formal definition of a brokered deposit, because the service merely involves the listing of offering rates and does not employ the use of a third party to communicate with the customer. (Updated in version 1.1)

Brokered Deposits

Brokered deposits⁸ are deposits that are obtained or placed through the use of or relationship with a third party (deposit broker). Banks obtain brokered deposits typically through arrangements with securities brokerage firms. However, brokered deposits can be gathered through other means as well, including a deposit listing service. Brokered deposits can also be obtained through a sweep arrangement with an affiliated broker dealer. While sweep

⁸ See appendix A, "Brokered Deposit Use and Restrictions," for additional information. (Footnote updated in version 1.1)

accounts pay a market rate, these accounts are established to maximize insurance coverage. The use of brokered deposits provides a means for banks to raise large amounts of funds quickly with a predetermined maturity structure. However, similar to deposits gathered via a listing service, the primary motivation for placing or depositing funds is the offering rate. These funds are highly rate-sensitive. Thus, at maturity, a bank would ordinarily need to match prevailing market rates to successfully roll over or renew the deposit. Brokered deposits with short-term or immediate (e.g., money market deposit accounts) maturities are particularly at risk to rollover risk and should be closely monitored and managed. When a bank has material reliance on brokered deposits, management should identify and maintain committed alternative funding sources for short-term deposit maturities as conditions warrant. Funding strategies should generally also address the potential higher costs associated with renewing or replacing funds garnered through a deposit broker. In addition, banks that do not meet regulatory requirements to be "well capitalized" (under 12 CFR 6, "Prompt Corrective Action" [PCA]) will find their ability to access or renew brokered funds restricted or eliminated. Banks that rely upon brokered deposits should also incorporate PCA-related downgrade triggers into their CFPs since a change in PCA status could have a material bearing on the availability of this funding source. (Updated in version 1.1)

Funding From the Financial Markets

Some banks, particularly larger domestic and multinational banks, turn to the financial markets for funding. Today, financial markets provide funding to banks in a variety of ways, including asset purchases, repurchase agreements, and equity and debt issuances. These sources provide a broader and more diversified funding base to larger banks. Often these market-based funding programs, when conducted on a broad scale, can allow banks to access funds at costs below those associated with more traditional retail deposit gathering.

A bank's reliance on the financial markets for funding, however, can also increase the level, uncertainty, and complexity of a bank's liquidity risk profile. The acceptance of bank products and services by the financial markets can be affected by a multitude of factors not usually associated with more traditional bank funding strategies. In addition to the customary bank-specific liquidity risks associated with most wholesale funding regimes, funding from financial markets also exposes a bank to heightened systemic liquidity risk. Increased liquidity risks can arise from the volatility of global and domestic funds supply and demand, unexpected disruptions in normal market trading and pricing, settlement and operational interruptions, and pronounced adjustments in a market's risk pricing and acceptance.

Many financial market funding vehicles that remove assets from a bank's balance sheet sometimes carry with them both contractual and noncontractual funding commitments. These noncontractual or implied commitments are usually not exercised during normal market conditions. However, during market disruptions or times of stress, these commitments to financial investors and other market participants may necessitate substantial and unexpected use of funds or require a bank to repurchase underlying assets. Often, the fulfillment of these nonlegally binding commitments is necessary to preserve the reputation of the bank and

⁹ Refer to 12 CFR 303, "Filing Procedures" and 337.6, "Brokered Deposits." (Footnote added in version 1.1)

allow a bank continued access to that segment of the financial markets. When the quality and performance of these assets has deteriorated, this condition may elevate the issuing bank's liquidity risk profile. (Updated in version 1.1)

When a bank relies on funding from the financial markets, it is important for operating and contingent liquidity management and planning programs to incorporate strategies designed to mitigate these unique and sometimes complex liquidity risks. (Updated in version 1.1)

Risks Associated With Liquidity

(Section added in version 1.1)

From a supervisory perspective, risk is the potential that events will have an adverse effect on a bank's current or projected financial condition 10 and resilience. 11 The OCC has defined eight categories of risk for bank supervision purposes: credit, interest rate, liquidity, price, operational, compliance, strategic, and reputation. These categories are not mutually exclusive. Any product or service may expose a bank to multiple risks. Risks also may be interdependent and may be positively or negatively correlated. Examiners should be aware of and assess this interdependence. Examiners also should be alert to concentrations that can significantly elevate risk. Concentrations can accumulate within and across products, business lines, geographic areas, countries, and legal entities. Refer to the "Bank Supervision Process" booklet of the Comptroller's Handbook for an expanded discussion of banking risks Inca and their definitions.

Credit Risk

(Section added in version 1.1)

Credit risk is the risk to current or projected financial condition and resilience arising from an obligor's failure to meet the terms of any contract with the bank or otherwise perform as agreed. Credit risk exists any time bank funds are extended, committed, invested, or otherwise exposed through actual or implied contractual agreements, whether reflected on or off the balance sheet. Credit risk, however, encompasses more than the traditional definition associated with lending activities. Credit risk also arises in conjunction with a broad range of bank activities, including selecting investment portfolio products, derivatives trading partners, or foreign exchange counterparties. Credit risk also arises because of country or sovereign exposure, as well as indirectly through guarantor performance.

Credit risk exists in the form of loan customers and debt issuers on the asset side of the balance sheet and retail depositors, brokered depositors, and wholesale funds providers on the liability side of the balance sheet. Concentrations within a highly credit-sensitive product/customer/depositor/provider can exacerbate liquidity levels during periods of market

¹⁰ Financial condition includes impacts from diminished capital and liquidity. Capital in this context includes potential impacts from losses, reduced earnings, and market value of equity. (Footnote added in version 1.1)

¹¹ Resilience recognizes the bank's ability to withstand periods of stress. (Footnote added in version 1.1)

stress. If a bank has a high concentration in a credit-sensitive deposits (i.e., brokered deposits, municipal deposits, corporate deposits, etc.) and the bank's credit rating is downgraded, there is the possibility that those credit-sensitive deposits would go to another bank, leaving the bank with a gap in funding that will need to be filled with either cash flows, borrowings, or other retail deposits. Because of the rating downgrade, it may be more difficult for the bank to obtain deposits or borrowings at a reasonable cost.

Interest Rate Risk

(Section added in version 1.1)

Interest rate risk (IRR) is the current or prospective risk to earnings and capital arising from adverse movements in interest rates. IRR results from differences between the timing of rate changes and the timing of cash flows (repricing risk); changing rate relationships among different yield curves affecting bank activities (basis risk); changing rate relationships across the spectrum of maturities (yield curve risk); and interest-related options embedded in bank products (options risk).

Interest rate fluctuations affect pricing on investments, deposits, and borrowings. As interest rates increase, bond prices fall, which causes depreciation in the investment portfolio. Therefore, a falling interest rate environment diminishes readily available liquidity should a bank have to sell or pledge bonds for funding purposes.

Increases in interest rates typically increase a bank's cost of funds by increasing the amount it pays on deposits to retain customers. Borrowing costs (e.g., FHLB, correspondent banking lines, and other secured and unsecured funding lines) also rise in an increasing rate environment. Call features in a bank's borrowings (e.g., FHLB borrowings) could affect a bank's liquidity risk because borrowings might be called in an increasing rate environment. If borrowings are called, the bank would need to replace those funds by either borrowing at a higher rate or with another form of liquidity.

Price Risk

(Section added in version 1.1)

Price risk is the risk to current or projected financial condition and resilience arising from changes in the value of either trading portfolios or other obligations that are entered into as part of distributing risk. These portfolios typically are subject to daily price movements and are accounted for primarily on a mark-to-market basis. This risk occurs most significantly from market-making, dealing, and position-taking in interest rate, foreign exchange, equity, commodities, and credit markets. Price risk also arises from bank activities whose value changes are reflected in the income statement, such as in lending pipelines, other real estate owned, and mortgage servicing rights (MSR).

Banks that maintain trading portfolios or otherwise hold assets classified as "held-for-trading" have exposure to price risk that arises from changes in interest rates. Trading

portfolios could negatively affect the bank's liquidity position as well as liquidity coverage ratio (LCR) requirements because of their mark-to-market nature.

The cash flow volatility of assets and how quickly they can be converted to cash without incurring unacceptable loss form the basis for evaluating the liquidity contained in a bank's asset base. Changes in market value and price volatility of various asset types, such as securities and derivatives, could negatively impact a bank's liquidity position depending on the level of open positions on a bank's balance sheet.

Market volatility could also negatively impact MSR valuation should a bank have a mortgage banking operation. MSRs should be recorded at fair value when first booked, and on subsequent report dates, reported at fair value or at the lower of cost or market. Therefore, declines in market interest rates can cause prepayment speeds to increase and the fair value of the MSR to decline sometimes resulting in a large MSR write-off.

Operational Risk

(Section added in version 1.1)

Operational risk is the risk to current or projected financial condition and resilience arising from inadequate or failed internal processes or systems, human errors or misconduct, or adverse external events. Operational losses may result from internal fraud; external fraud; inadequate or inappropriate employment practices and workplace safety; failure to meet professional obligations involving clients, products, and business practices; damage to physical assets; business disruption and systems failures; and failures in execution, delivery, and process management. Effective challenge and internal audit play a critical role in preventing and detecting operational errors.

Intraday liquidity monitoring is an important component of the liquidity risk management process for banks engaged in significant payment, settlement, and clearing activities. A bank's failure to manage intraday liquidity effectively, under normal and stressed conditions, could leave it unable to meet payment and settlement obligations in a timely manner, adversely affecting its own liquidity position and that of its counterparties. Operational risk can occur in wholesale payments when there is an inability by a bank to meet its daylight overdrafts with the Federal Reserve Banks.

Operational risk is introduced when monitoring and reporting systems are inaccurate or not sufficient for the needs of the bank. This is especially true for banks with dynamic and complex funding needs or funding dependencies.

Compliance Risk

(Section added in version 1.1)

Compliance risk is the risk to current or projected financial condition and resilience arising from violations of laws or regulations, or from nonconformance with prescribed practices,

internal bank policies and procedures, or ethical standards. Compliance risk is not limited to risk from failure to adhere to consumer protection laws; it encompasses the risk of noncompliance with all laws and regulations, as well as prudent ethical standards and contractual obligations. It also includes the exposure to litigation (known as legal risk) from all aspects of banking, traditional and nontraditional.

A bank's failure to maintain a "well-capitalized" status under 12 CFR 6 is subject to brokered deposit restrictions, which can affect the bank's liquidity. Moreover, for banks that are not well-capitalized, the effective yield on the deposits cannot be more than 75 basis points greater than the yield on a comparable deposit offered in the normal market area. 12 Undercapitalized, significantly undercapitalized, and critically undercapitalized banks may not accept, renew, or roll over any brokered deposit.

Banks are also subject to limits on the transfer of liquidity among regulated entities. These limits can constrain a bank's liquidity during economically stressed periods. Other relevant requirements include those related to correspondent banking relationships, ¹³ the LCR, ¹⁴ and the net stable funding ratio (NSFR). 15 For example, the bank must notify the OCC if its LCR falls below the minimum requirements and take certain actions as prescribed in the regulation.

Liquidity could be negatively affected if the bank incurs fines or civil money penalties for failure to comply with laws and regulations. If fines and penalties are significant enough, the bank's liquidity position could deteriorate. Also, increased compliance risk could result in a negative reputation for the bank, which could affect customer retention and the bank's ability to attract customers. YOK

Strategic Risk

(Section added in version 1.1)

Strategic risk is the risk to current or projected financial condition and resilience arising from adverse business decisions, poor implementation of business decisions, or lack of responsiveness to changes in the banking industry and operating environment. This risk is a function of a bank's strategic goals, business strategies, resources, and quality of implementation.

¹² Refer to 12 CFR 337.6(b)(2)(ii)(A). (Footnote added in version 1.1)

¹³ Refer to 12 CFR 206.3(b) and (c). (Footnote added in version 1.1)

¹⁴ Refer to 12 CFR 50, "Liquidity Risk Measurement Standards," The full LCR requirement generally applies to advanced approaches banking organizations and to their depository institution subsidiaries with total consolidated assets equal to \$10 billion or more. The LCR does not apply to federal branches and agencies. (Footnote added in version 1.1)

¹⁵ Refer to 12 CFR 50.100. (Footnote added in version 1.1)

The failure to consider liquidity risk in strategic business plans can hinder a bank's ability to obtain and maintain liquidity levels at a reasonable cost both in a normal and stressed operating environment. Strategic plans and budgets typically consider multiple funding avenues and associated costs when considering new product or growth strategies. Not understanding the structure of the funding, pledging requirements, and any optionality within funding could cause unnecessary risk within the balance sheet. The failure to consider all relevant information or the full range of possible outcomes results in ineffective risk management.

Reputation Risk

(Section added in version 1.1)

Reputation risk is the risk to current or projected financial condition and resilience arising from negative public opinion. This risk may impair a bank's competitiveness by affecting its ability to establish new relationships or services or continue servicing existing relationships. Reputation risk is inherent in all bank activities, and management should exercise an abundance of caution in dealing with stakeholders, such as customers, counterparties, correspondents, investors, regulators, employees, and the community.

Reputation issues, whether real or perceived, (e.g., credit rating downgrade, fraud, money laundering, consumer harm) could cause a run on deposits or cause funds providers to call borrowings before anticipated, consequently causing liquidity stress.

Risk Management

Each bank should identify, measure, monitor, and control risk by implementing an effective risk management system appropriate for the size and complexity of its operations. When examiners assess the effectiveness of a bank's risk management system, they consider the bank's policies, processes, personnel, and control systems. Refer to the "Corporate and Risk Governance" booklet of the *Comptroller's Handbook* for an expanded discussion of risk management.

Sound liquidity risk management identifies, measures, monitors, and controls a bank's liquidity risk exposure. Well-managed banks have their liquidity risk management process integrated into the bank's overall risk management framework. (Updated in version 1.1)

The key components of a sound liquidity risk management process include (Updated in version 1.1)

- corporate governance and accountability.
- strategies, policies, procedures, and limits.
- risk measurement and monitoring systems.
- intraday liquidity and collateral management.
- funding diversification.
- maintenance of a cushion of highly liquid assets.
- comprehensive contingency funding plans.
- internal audit of the adequacy of liquidity risk management processes.

Corporate Governance

Boards of directors and bank management have the responsibility to implement an effective liquidity risk management process. Both work to ensure that the staffing and structure are commensurate with a bank's level of liquidity risk. A bank should have a reliable management information system designed to provide the board of directors, senior management, and other appropriate personnel with timely and forward-looking information on the liquidity position of the bank.

The board's responsibility centers on setting the strategic direction for the bank. Part of this process includes an assessment of the board's liquidity risk appetite as well as the liquidity needed to fulfill strategic initiatives. The board implements policies that govern liquidity risk management under both business-as-usual and stressed conditions. These policies should clearly define the roles and responsibilities of board committees, senior management, and senior management committees with appropriate segregation of duties between execution and oversight of liquidity risk. It is also appropriate for bank policies to define the board's desired risk tolerance by establishing key liquidity risk limits. The board should regularly receive reports that detail a bank's liquidity position and be immediately informed of any material

changes in a bank's liquidity risk profile. In multibank holding companies, the board should also understand the liquidity profile of important affiliates and their impact on a bank. (Updated in version 1.1)

Policies, Procedures, and Limits

Banks should have policies and procedures for identifying, measuring, and controlling liquidity risk exposures. These should translate the board's goals, objectives, and risk tolerances into operating standards. Formal policies and procedures approved by the board should provide a consistent approach to identifying, measuring, and controlling liquidity risk. ¹⁶

Policies should assign responsibility for managing liquidity throughout the bank, including separate legal entities, relevant operating subsidiaries, and affiliates, when appropriate. Policies should also discuss the approach for managing liquidity, set liquidity risk tolerances, and discuss to what extent liquidity risk management will be centralized or decentralized.

Policies communicate how much emphasis a bank places on asset liquidity, liability gathering, and operating each flows to meet its day-to-day and contingent funding needs. Policies include both quantitative and qualitative targets. Examples include (Updated in version 1.1)

- cash flow projections that include discrete and cumulative cash flow mismatches or gaps over specified future time horizons under both expected and adverse business condition.
- target amounts of unencumbered liquid asset reserves.
- measures used to identify unstable liabilities and liquid asset coverage ratios. For
 example, these may include ratios of wholesale funding to total liabilities, potentially
 volatile retail (e.g., high-cost or out-of-market) deposits to total deposits, and other
 liability dependency measures, such as short-term borrowings as a percent of total
 funding.
- asset concentrations that could increase liquidity risk through a limited ability to convert to cash (e.g., complex financial instruments, bank-owned [corporate owned] life insurance, and less marketable loan portfolios), funding concentrations that address diversification of funding sources and types such as large liability and borrowed funds dependency, secured versus unsecured funding sources, exposures to single providers of funds, exposures to funds providers by market segments, and different types of brokered deposits or wholesale funding.
- funding concentrations that address the term, repricing, and market characteristics of funding sources with consideration given to the nature of the assets they fund. This may include diversification targets for short-, medium-, and long-term funding; instrument type and securitization vehicles; and guidance on concentrations for currencies and geographical markets.
- contingent liability exposures such as unfunded loan commitments, lines of credit supporting asset sales or securitizations, and collateral requirements for derivatives

¹⁶ For more information, refer to OCC Bulletin 2010-13. (Footnote added in version 1.1)

transactions and various types of secured lending.

- exposures of material activities such as securitization, derivatives, trading, transaction processing, and international activities, to broad systemic and adverse financial market events. This is most applicable to institutions with complex and sophisticated liquidity risk profiles.
- alternative measures and conditions that may be appropriate for certain institutions.

Policies should also identify the primary objectives and methods to use in meeting daily operating cash outflows, providing for seasonal and cyclical cash flow fluctuations, and addressing various adverse liquidity scenarios. This includes formulating plans and courses of actions for dealing with potential temporary, intermediate-, and long-term liquidity disruptions.

Formal written policies and procedures should define management responsibilities. These should address the lines of authority for the following:

- Developing liquidity risk management policies, procedures, and limits.
- Developing and implementing strategies and tactics used in managing liquidity risk.
- Conducting day-to-day liquidity management.
- Establishing and maintaining liquidity risk measurement and monitoring systems.
- Authorizing exceptions to policies and limits.
- Identifying potential liquidity risk and related issues arising from the introduction of new products and activities.

Policies and procedures should identify the individuals or committees responsible for liquidity risk management decisions. Less complex banks often assign these responsibilities to the chief financial officer or an equivalent-level senior management official. Other banks assign responsibility for liquidity risk management to a committee of senior managers, sometimes called a finance committee or asset/liability committee (ALCO). Policies should clearly identify the individual or the committee's duties and responsibilities, the extent of their decision-making authority, and the form and frequency of periodic reports to senior management and the board of directors. When a bank uses an ALCO or other senior management committee, the committee should monitor the liquidity profile of the bank and include representation from all major business lines that can affect liquidity risk (e.g., lending, investment, deposit-gathering, funding, operations). Committee members should include senior managers who have clear authority to execute strategies and transactions that affect liquidity. The committee should ensure that the liquidity risk measurement system identifies and quantifies all primary liquidity risk exposures. They should also ensure that the reporting process communicates accurate, timely, and relevant information about the level and sources of risk exposure.

Liquidity risk tolerances or limits should be consistent with a bank's complexity and liquidity risk profile. Risk tolerances should reflect both quantitative targets and qualitative guidelines. These limits, tolerances, and guidelines may include the following:

- Limits on projected net cash flow positions (sources and uses of funds) over specified time horizons. Projected sources and uses statements are dynamic statements of cash flow and should include on- and off-balance-sheet change projections (e.g., loan growth, deposit outflows). Limits may be placed on liquidity projection ratios (e.g., total projected sources/ total projected uses), or on the capacity coverage ratio (total available secondary funding/net projected cash flow) over various time frames (e.g., daily, weekly, monthly, semiannually, annually). 17
- Limits on discrete or cumulative funding mismatches or gaps over specified short- and long-term time horizons (e.g., next day, one week, two weeks, one month, six months). 18
- Target amounts of highly liquid asset reserves expressed as aggregate amounts or as ratios calculated in relation to, for example, coverage of net cash outflows, or expected liquidity needs under stress scenarios.
- Limits or triggers on the structure of short- and longer-term funding of the asset base, under both normal and stressed conditions.
- Limits or triggers on funding concentrations or guidelines that promote funding diversification such as limits on large liability and borrowed funds dependency, limits on single funds providers, limits on exposure to market segment funds providers, and limits on specific types of brokered deposits or other wholesale funding.
- Limits or triggers on contingent habilities such as unfunded loan commitments and lines of credit supporting asset sales or securitizations.
- Guidance on the minimum and maximum average maturity of different categories of assets and liabilities.

Banks may use other risk indicators in specifying limits: loans-to-deposit ratios; loans-to-equity capital; purchased funds-to-total assets; and other common balance sheet measures and comparisons. In using these measures, however, banks should be fully aware that they might not address the time dimension and scenario-specific characteristics of a bank's liquidity risk profile. Static balance sheet measures may hide significant liquidity risk that can occur in the future under normal and adverse business conditions. Therefore, they should not be the exclusive measures that banks use to monitor and manage liquidity.

Well-managed banks develop policies governing the creation and maintenance of a written, comprehensive, and up-to-date liquidity contingency funding plan. Policies should also ensure that, as part of ongoing liquidity risk management, senior management identifies early warning indicators of potential liquidity problems.

Policies and procedures ordinarily take into account compliance with appropriate laws and regulations that can have an impact on the bank's liquidity risk management and liquidity risk profile. These laws and regulations include the Dodd–Frank Act, Federal Deposit Insurance Corporation Improvement Act, the Federal Reserve Act, and certain regulations issued thereunder. Procedures for determining a bank's compliance with certain laws and regulations are included in "Quality of Risk Management" at the end of this booklet, but this section does not address all laws and regulations that may be applicable. The *Consumer*

¹⁷ See appendixes B, F, G, and H for examples of these types of reports.

¹⁸ See appendix C, "Example–Bank Liquidity Gap Report."

Compliance series of the Comptroller's Handbook contains examination procedures related to deposit regulations. (Updated in version 1.1)

Liquidity Risk Measurement, Monitoring, and Reporting Systems

A bank's liquidity risk measurement process should be commensurate with its size, complexity, and liquidity risk profile. Similar to a bank's policy limits and targets, the measurement of liquidity should be comprehensive and prospective. Comprehensive liquidity measurement should incorporate all the cash flows and liquidity implications from all material assets, liabilities, off-balance-sheet positions, and other activities, including the potential optionality embedded in the bank's assets and liabilities. In order for measurement to be prospective, the measurement should be forward-looking by attempting to identify potential future funding mismatches, as well as those that currently exist. Analysis of liquidity should include both quantitative and qualitative factors. This analysis, at a minimum, should address the following: (Updated in version 1.1)

- The bank's sources and uses of cash and their relevant trends.
- Pro-forma cash flow statements and funding mismatch gaps over different time horizons.
- New products and their effect on liquidity.
- Trends and expectations in the volume and pricing of assets, liabilities, and off-balance-sheet items that may significantly affect the bank's liquidity.
- Trends in the relative cost of funds needed for existing and alternative funds providers and the impact on net interest income and margin.
- The diversification of funding sources and trends in funding concentrations.
- Asset quality trends.
- The sensitivity of funds providers to both financial market and institutional trends and events
- The bank's exposure to both broad-based market and bank-specific contingent liquidity events.
- A discussion of highly liquid assets, trends in those assets, and the market dynamics that could affect their conversion to cash.
- The market's perception of the bank as indicated by excess spread paid relative to similar banks.
- If applicable, the impact of cash flows related to the repricing, exercise, or maturity of financial derivatives contracts, including the potential for counterparties to demand additional collateral in the case of a weakening of the market's perception of the bank.
- If applicable, the impact on cash flows by providing correspondent, custodian, and settlement activities.
- If applicable, the bank's capacity to manage liquidity risk exposures arising from the use of foreign currency deposits and short-term credit lines to fund domestic currency assets, as well as the funding of foreign currency assets with domestic currency.

In addition to a review of the bank's specific sources and uses of funds, measurement of liquidity should also take into consideration relevant national and local trends. These should include the following:

- Economic and financial market developments, such as trends in interest rates and funding costs.
- General credit conditions in the bank's target market.
- General corporate earnings trends and projections.

A fundamental measure of prospective liquidity risk is the projection of the bank's cash flows under alternative scenarios. These projections include business-as-usual scenarios that incorporate relevant seasonality, growth assumptions, or alternative business plans and various adverse stress scenarios. Management's analysis of the trends in the bank's funding sources and balance-sheet structure should be used to develop these cash flow projections. The level of sophistication can range from simple spreadsheets to very detailed analytical reports; these projections should be consistent with the bank's complexity and its liquidity risk profile.

Assumptions play a critical role in the construction of liquidity measures and the development of eash flow projections. Liquidity risk managers need to ensure that all assumptions used are reasonable and appropriate. Key assumptions should be reviewed, documented, and approved annually.

Assumptions used in assessing the liquidity risk of assets, liabilities, and off-balance-sheet positions with uncertain cash flows, market values, or maturities should be subject to documentation and review. Banks with material amounts of complex or uncertain cash flows should perform stress tests to determine what effect changes to their material assumptions have on their liquidity profile.

Assumptions surrounding the stability of retail deposits and brokered deposits as well as secondary market borrowings are important, particularly when evaluating the availability of alternative sources under adverse contingent scenarios. Analysis of these assumptions should consider, at a minimum

- historic behavior of deposit customers and other funds providers.
- current and future business conditions that may change the historic responses of customer and funds providers' behavior.
- general conditions and characteristics of the bank's market for various types of funds, including the degree of competition.
- anticipated pricing behavior of funds providers under each scenario.

Banks that rely significantly on secured financing should have strong processes in place to evaluate asset liquidity under a variety of business-as-usual and stress conditions. They should also include a determination of whether the asset is free to be used as collateral, an assessment of market haircuts, market capacity constraints, access to the central bank borrowings, concentrations in collateral, potential name-specific concerns, and the ability to complete the transaction.

Methods used to measure and monitor liquidity risk should be sufficiently robust and flexible to allow for timely computation of the metrics used in ongoing liquidity risk management.

Risk monitoring and reporting should be able to provide information for day-to-day risk management and control. Additionally, the frequency and scope of risk monitoring systems should be developed so they are easily expandable during times of stress.

The complexity and sophistication of management reporting and management information systems (MIS) should be consistent with the bank's liquidity risk profile. Liquidity MIS should be sufficiently detailed to allow management to assess the sensitivity of the bank to changes in market conditions, its own financial performance, and other risk factors. Reports may include

- cash flow projections that assess both "business-as-usual" and contingent liquidity scenarios. These may be both static (to identify recent trends) and forward-looking (to identify prospective needs).
- funding concentration reports that highlight the dependence on sources of funds that may be highly sensitive to bank-specific contingent liquidity risk. 19
- critical assumptions employed in cash flow projections and other measures as well as their implications.
- the status of key early warning signals or risk indicators.
- the status of contingent funding sources or collateral usage.
- a selected set of appropriate liquidity ratios that highlight the liquidity risk profile of the bank and trends in these ratios.
- the impact of new product and investment activities.
- measures and ratios tailored to the bank's primary liquidity management and funding strategies, liquidity risk profile, and significant activities.²⁰
- when appropriate, both consolidated and unconsolidated liquidity risk reports for banks with multiple offices, international branches, and subsidiaries.

Intraday Liquidity Management

Intraday liquidity monitoring is an important component of the liquidity risk management process for banks, particularly for those engaged in significant payment, settlement, and clearing activities. A bank's failure to manage intraday liquidity effectively, under normal and stressed conditions, could leave it unable to meet payment and settlement obligations in a timely manner, adversely affecting its own liquidity position and that of its counterparties. Among large, complex organizations, the interdependencies that exist among payment systems and the inability to meet certain critical payments have the potential to lead to systemic disruptions that can prevent the smooth functioning of all payment systems and

¹⁹ Examples of reports on funding concentrations include information on the types and amounts of negotiable certificates of deposit (CD) stratified by size and origin (e.g., community or market area; brokered, deposit-splitting networks; internet-rate listed) and other obligations, as well as the collateral and credit triggers or policies of major wholesale funds providers.

²⁰ Examples include reports on the quality, pledging status, and maturity distribution of the investment securities portfolio in those banks that are heavily reliant on those assets as a primary source of contingent liquidity. Alternatively, a bank reliant on securitizations or loan sales as a primary source of funding should develop reports that target the liquidity risks inherent in those activities.

money markets. Therefore, banks with material payment, settlement, and clearing activities should actively manage their intraday liquidity positions and risks to meet payment and settlement obligations on a timely basis under both normal and stressed conditions. Senior management should develop and adopt an intraday liquidity strategy that allows the bank to do the following:

- Monitor and measure expected daily gross liquidity inflows and outflows.
- Manage and mobilize collateral when necessary to obtain intraday credit.
- Identify and prioritize time-specific and other critical obligations in order to meet them when expected.
- Settle other less critical obligations as soon as possible.
- Control credit to customers when necessary.
- Manage the collateral and liquidity needed for payment-system obligations (Added in version 1.1)

For small, noncomplex banks, intraday liquidity management process typically focuses on the adequacy of funds and credit within the bank's Federal Reserve (Fed) or correspondent settlement and clearing account, and would usually encompass the following: (Updated in version 1.1)

- Active monitoring of significant intraday settlement and clearing activity.
- Maintenance of sufficient cash balances and daylight overdraft capacity, when necessary.
- Adequacy of collateral pledged to the Fed account to cover both expected and unexpected intraday funding needs.
- Incorporation of intraday liquidity maintenance into contingency funding planning and scenarios.

Funding Diversification

A bank should establish a funding strategy that provides effective diversification in the sources and tenor of funding. A bank should diversify available funding sources in the short, medium-, and long-term. Diversification targets should be part of medium- to long-term funding plans and should be aligned with the budgeting and business planning process.²¹

Funding plans should take into account correlations between sources of funds and market conditions. Management should also consider the funding implications of any government programs or guarantees that a bank uses. The desired diversification should include limits by counterparty, secured versus unsecured market funding, instrument type, securitization vehicle, and geographic market.

Banks that rely on market-based funding sources should maintain an ongoing presence in their chosen funding markets and strong relationships with funds providers to promote effective diversification of funding sources. A bank should regularly gauge its capacity to raise funds quickly from each source. The bank should identify the main factors that affect its

²¹ For more information, refer to OCC Bulletin 2010-13. (Footnote added in version 1.1)

ability to raise funds and monitor those factors closely to ensure that estimates of fundraising capacity remain valid.

An essential component of ensuring funding diversity is maintaining market access. Market access is critical for effective liquidity risk management, as this access affects the ability to both raise new funds and liquidate assets. A bank should identify and build strong relationships with current and potential investors, even in funding markets facilitated by brokers or other third parties. Building strong relationships with various key providers of funding can give a bank insight into providers' behavior in times of bank-specific or marketwide shocks. Senior management should ensure that market access is being actively managed, monitored, and tested by the appropriate staff.

A bank should identify diversified alternative sources of funding that strengthen its capacity to withstand a variety of severe bank-specific and market-wide liquidity shocks. Depending on the nature, severity, and duration of the liquidity shock, potential sources of funding include, but are not limited to, the following actions:

Tactical actions

- Sale (either outright or through repurchase agreements) or pledging of liquid assets.
- Drawing down committed facilities.
- Wholesale deposit growth.
- • Lengthening maturities of new habilities.
- Borrowings. (Added in version 1.1)

Strategic actions

- Retail deposit growth.
- Raising capital.
- Issuance of debt instruments.
- Sale of subsidiaries or lines of business.
- Asset securitization.

Cushion of Highly Liquid Assets

Liquid assets are an important source of both primary (operating liquidity) and secondary (contingent liquidity) funding at many banks. Indeed, a critical component of a bank's ability to effectively respond to potential liquidity stress is the availability of a cushion of unencumbered highly liquid assets without legal, regulatory, or operational impediments that can be sold or pledged to obtain funds in a range of stress scenarios. These assets should be held to protect against a range of liquidity stress scenarios, including those that involve the loss or impairment of typically available unsecured or secured funding sources. The size of the cushion of such high-quality liquid assets should be supported by estimates of liquidity needs revealed by a bank's stress testing, as well as being aligned with the risk tolerance and risk profile of the bank. Management estimates of liquidity needs during periods of stress should incorporate both contractual and noncontractual cash flows, including the possibility of funds being withdrawn. Such estimates should also assume the inability to obtain

unsecured funding and the loss or impairment of access to funds secured by assets other than the safest, most liquid assets.

Management should ensure that highly liquid assets are readily available and are not pledged to payment systems or clearinghouses. The quality of unencumbered liquid assets is important as it ensures accessibility during the time of most need. For example, a bank could use its holdings of high-quality U.S. Treasury securities or similar instruments and enter into repurchase agreements in response to the most severe stress scenarios.²²

Contingency Funding Plans

A CFP includes policies, procedures, projection reports, and action plans designed to ensure that a bank's sources of liquidity are sufficient to fund normal operating requirements under contingent liquidity events. The objectives of the CFP are to do the following:

- Provide a plan for responding to various and increasing levels of a bank's liquidity stress.
- Designate management responsibilities, crisis communication methods and channels, and reporting expectations. (Updated in version 1.1)
- Identify a menu of contingent liquidity sources that a bank can use under various and increasing adverse liquidity circumstances.
- Describe steps that should be taken to ensure that the bank's sources of liquidity are sufficient to fund scheduled operating needs and meet the bank's commitments with minimal costs and disruption. (Updated in version 1.1)

Contingent events arise from both unexpected circumstances and ongoing adverse business conditions. They increase the risk that a bank will not have sufficient funds to meet its liquidity needs. These conditions are caused by bank-specific events or by external occurrences or circumstances. Bank-specific events are usually the result of the unique credit, market, operational, or strategic risks that occur because of a bank's business activities. They can arise from the inability to fund asset growth, the inability to renew or replace maturing liabilities, the exercise of options by customers to withdraw deposits or use off-balance-sheet commitments, and other unforeseen events. External events may be systematic financial market occurrences, such as changes in the price volatility of securities, changes in economic conditions, or dislocations in financial markets.

Contingent liquidity events range from high-probability and low-impact events that occur during the normal course of business to low-probability but high-impact events. These may develop from liquidity pressures that are immediate and short-term in nature. They may also present longer-term or sustained situations that may grow over time and have long-term liquidity implications. The duration of an identified stress event is a primary factor when developing contingency plans.

Well-managed banks incorporate planning for high-probability and low-impact liquidity risks into the day-to-day management of their sources and uses of funds. Banks generally

²² For more information, refer to OCC Bulletin 2010-13. (Footnote added in version 1.1)

accomplish this by assessing possible variations around expected cash flow projections and providing for adequate liquidity reserves and other means of raising funds in the normal course of business.

The CFP primarily addresses low-probability and high-impact events. It addresses both the severity and the duration of negative liquidity events. The CFP should accomplish the following:

- Identify plausible stress events.²³
- Evaluate those stress events under different levels of severity.
- Make a quantitative assessment of funding needs under stress events.²⁴
- Identify potential and viable funding sources in response to a stress event.
- Provide for management processes, reporting, and internal as well as external communication throughout the stress event.

Within the CFP, management should identify the stress events that threaten a bank's ability to fund both short-term (e.g., intraday, daily, weekly, monthly) and long-term operating and strategic needs. These events include those situations that have a significant negative impact on the bank's liquidity, earnings, or capital because of its balance-sheet composition, business activities, or management structure. Possible stress events include the following:

- Deterioration in credit quality.
- Decline in the bank's composite rating. (Updated in version 1.1)
- A prompt corrective action capital downgrade.
- Negative press coverage.
- Public cybersecurity-related event
- Rising reputation risks.
- Material changes in customer relations and perceptions.
- Actual or threatened adverse action related to the bank's external credit rating.
- Actual or anticipated changes in senior and short-term debt ratings.
- Rapid asset growth, particularly when funded with potentially volatile liabilities.
- Deterioration in financial condition that may jeopardize access to market, wholesale, and central bank funding.
- External events such as natural disasters and disruptions in the markets from which the bank obtains funds.

The CFP scenarios should delineate the various levels of stress severity that could occur during a liquidity crisis. The events, stages, and severity levels should be tailored to the bank's specific funding structure.

²³ See appendix D, "Examples of Liquidity Stress Events, Triggers, and Monitoring Items or Reports," for additional guidance.

²⁴ See appendix E, "Example–Bank Liquidity Contingency Funding Scenarios."

A critical element of the CFP is the quantitative projection and evaluation of expected cash flows and the ability of the bank to meet any shortfalls during a stress event. The bank should identify a series of actions it will take during a stress event and commit sources of funds for contingent needs in advance of those stress events. To evaluate a potential stress event, the bank should evaluate the potential erosion in funding as well as the cash flow mismatches at alternative stages of the stress event. As an event worsens, banks should assume that funding sources could further erode or become cost-prohibitive. This evaluation should be based on realistic estimates of funds providers' behavior and collateral expectations and should include both on-balance- and material off-balance-sheet cash flows. (Updated in version 1.1)

Because a high potential exists for liquidity pressures to spread from one source to another during a significant event, banks should identify alternative sources of liquidity and ensure access to emergency standby funding sources. Banks should conduct advanced planning to ensure that these sources would be readily available. If a bank intends to use asset securitization to meet standby liquidity needs, this planning and analysis should include an assessment of the market's depth and the implications for those markets if the liquidity crisis is the result of a broader market stress event rather than a name-specific event.

The CFP should identify a reliable crisis management team and administrative structure, including realistic action plans for given levels of stress. It should also be integrated with other contingent planning activities such as the continuity of business planning. It should provide for frequent communication among the crisis team, the board of directors, management, and other interested parties. This communication optimizes the effectiveness of the contingency plan by ensuring that business decisions are coordinated to reduce the impact on a bank's liquidity position. Effective crisis management may also include increased preparation of regular liquidity reports as well as additional reports that are not normally prepared. Reports that are generally prepared during a crisis include but are not limited to the following: (Updated in version 1.1)

- Levels and trends in uninsured deposit relationships.
- Cash flow projections and run-off reports.
- Reports on performance in relation to liquidity limits and benchmarks
- Funding capacity reports by funding type.
- Certificate of deposit (CD) breakage or early redemption reports.
- Funding source concentration reports.
- Reports on alternative funding sources of incremental liquidity, including standby emergency sources of liquidity.
- Vault cash management reports.
- Intraday settlement and clearing activity reports.
- Daylight overdraft reports.
- Wire transfer activity.
- Information and reports on the stability, pricing, and performance of the markets from which funds would be obtained.

To ensure the effective and timely implementation of the CFP, banks should develop a process for identifying a potential liquidity event before it becomes a crisis. This can be

accomplished through the use of early warning indicators and event triggers that are readily observable during the bank's normal reporting process. These should be tailored to the bank's specific liquidity risk profile. For example, a bank should have early warning indicators that signal whether embedded triggers in certain products (i.e., callable public debt, over-the-counter derivatives transactions) are about to be breached, or whether contingent risks are likely to materialize, such as backup lines to off-balance-sheet conduits (i.e., asset-backed commercial paper), which would force a bank to provide additional liquidity support for the product or bring assets back onto the balance sheet. Early recognition of a potential event allows bank management to enhance a bank's readiness as the event actually evolves. Early warning signals may include the following:

- Rapid asset growth funded with volatile liabilities.
- A reluctance of traditional funds providers to continue funding at historic levels.
- Rating agency credit watches for potential downgrades.
- Pending criminal action against the bank, regulatory action (both formal and informal), or component or composite rating downgrade(s). (Updated in version 1.1)
- Significant deterioration in the bank's asset quality.
- Widening of spreads on senior and subordinated debts, credit default swaps, and stock price declines.
- Negative publicity regarding credit quality or reputation.
- Difficulty in accessing long-term debt markets.
- Reluctance of trust managers, money managers, public entities, and credit-sensitive funds providers to place funds.
- Reluctance of broker-dealers to show the bank's name in the market.
- Market rumors or concerns that customers have discussed with the bank's staff.
- Rising funding costs in an otherwise stable market
- Increased redemptions of CDs over \$250,000 before maturity.
- Counterparty resistance to off-balance-sheet products or increased margin requirements.
- Market reluctance to carry out planned loan sales.
- The elimination of committed credit lines by counterparties.
- Impending triggers in debt issuance and securitization documentation
- Rapidly rising credit spreads or disruptions in the markets from which a bank obtains its funds.

Banks that issue public debt, use warehouse financing, securitize assets, or engage in material over-the-counter derivatives transactions have material exposure to conditions embedded in the contracts. These triggers should also be included in the event-trigger monitoring processes.

Sound CFP planning includes methods for revising both stress scenarios and contingent funding availability to reflect current market conditions and bank-specific circumstances. Often, the reaction of significant funds providers can vary widely and may reflect the bank's unique crisis situation. As conditions and circumstances change, CFP plans should be continually revised to most accurately project the amount of funding needs and availability of primary and contingent sources.

Banks should test components of their contingency funding plan to assess their reliability under times of stress. Identified actions such as loan sales, repurchasing securities, and central bank borrowing should be periodically tested to ensure that they function as envisioned. Larger, more complex banks can benefit from employing simulations to test communications, coordination, and decision-making processes. For example, late-day simulations can point out specific problems, such as difficulties in selling assets or borrowing new funds when the markets are winding down or staff may become inefficient. In the event a bank is experiencing stress, it is important to know that a CFP not only exists but is being acted on.

Internal Controls

A bank's internal controls consist of procedures, approval processes, reconciliations, reviews, and other mechanisms designed to provide reasonable assurance that the bank achieves its objectives for liquidity risk management. Appropriate controls address all aspects of liquidity risk management, including policy adherence, the adequacy of risk identification, the accuracy and appropriateness of risk measurement and reporting, fraud prevention and internal manipulation of reports, and compliance with applicable laws and regulations. Controls over assumptions and changes to assumptions are critical. Therefore, internal controls should ensure that assumptions are not changed without clear justification consistent with approved strategies. Documentation for cash flow assumptions should be readily accessible, understandable, and in an auditable format. (Updated in version 1.1)

Independent reviews of various components of a bank's liquidity risk management processes should be conducted regularly. These reviews should test and document the current measurement processes, evaluate the system's accuracy, and recommend solutions for identified weaknesses. Independent reviews should also assess compliance with policies and procedures.

Noncompliance should be reported to the appropriate level of management to ensure that corrective action is taken.

Liquidity Coverage Ratio

(Section added in version 1.1)

This section applies to category I and II banking organizations and category III banking organizations with more than \$75 billion in weighted short-term wholesale funding (STWF). A reduced LCR requirement, calibrated at 85 percent of the full LCR requirement, applies to category III banking organizations with less than \$75 billion in STWF, and a requirement of 70 percent of the full LCR requirement applies to category IV banking organizations with \$50 billion or more in STWF. ²⁵

²⁵ Refer to 12 CFR 50.1(b)." (Footnote added in version 1.1)

The LCR promotes short-term resiliency by requiring banks to have sufficient high-quality liquid assets (HQLA) to meet their total stressed net cash outflows over a 30-day period. It enhances the ability of individual banks and the industry to survive a significant short-term stress period. The LCR provides standardized liquidity metrics and comparability across banks and jurisdictions. It reduces potential counterparty flight during a stress period, enhances bank liquidity management, improves systems and reporting, provides a daily snapshot of complete bank and holding company liquidity positions, enhances deposit balance forecasting, and increases control and transparency of HQLA.

The LCR is a ratio consisting of the HQLA, the numerator, necessary to cover the total net outflows over a prospective 30-day stress period, the denominator. A bank must maintain an LCR that is equal to or greater than 1.0 on each business day. ²⁶ The LCR is calculated as follows:

$$LCR = \frac{HQLA \ Amount}{Total \ Net \ Cash \ Outflow \ Amount}$$

The total net cash outflow amount in the denominator consists of two parts. The first part takes the net of all outflows and inflows, with inflows subject to a cap of 75 percent of outflows, and the addition of the largest net outflow during the 30-day period due to a maturity mismatch, or a maturity mismatch add-on. The second part multiplies the first part by the outflow adjustment percentage based on the tailoring category. The total net cash outflow amount is calculated as follows:

Total net cash outflow amount

- = $(Total\ outflows min\ (Total\ inflows, 0.75\ \times Total\ outflows)$
- + Maturity mismatch add on) \times Outflow adjustment percentage

High-Quality Liquid Assets

(Section added in version 1.1)

The LCR numerator consists of HQLA, which are assets that can be easily converted into cash to meet funding obligations during a 30-day stress period. HQLA is defined as highly liquid, unencumbered assets that can be efficiently and immediately converted into cash in private markets with little or no expected loss of value during a period of stress. HQLA is intended to be usable by the bank to cover funding obligations during times of stress. A bank is required to maintain an amount of HQLA sufficient to cover the net cash outflows during a prospective 30-day stress period.

There are three levels of HQLA. Level 1 is the highest quality and most liquid. Level 2A and 2B liquid assets are associated with relatively stable and significant sources of liquidity, but not to the same degree as level 1 liquid assets. Thus, level 2A and level 2B assets are subject to haircuts and composition caps. Level 2A liquid assets are subject to a 15 percent haircut

²⁶ Refer to 12 CFR 50.10(a). (Footnote added in version 1.1)

and when combined with level 2B liquid assets, cannot exceed 40 percent of the HQLA amount. Level 2B liquid assets are subject to a 50 percent haircut and cannot exceed 15 percent of the HQLA amount.

The composition caps ensure that at least 60 percent of the numerator is composed of the most highly liquid level 1 assets. The HQLA amount in the numerator reflects the total qualifying HQLA the bank holds that satisfy the operational and composition limits.

To be included in HQLA, assets should be low risk, remain liquid during times of stress, have active sale and repurchase markets, high trading volume, low bid-ask spreads, a diverse set of market participants, and low-price volatility. Level 1 assets generally consist of reserve balances, securities issued or guaranteed by the U.S. government and securities issued or guaranteed by certain sovereigns or sovereign entities. Level 2A generally consists of securities issued or guaranteed by U.S. government-sponsored entities (GSE) and certain 20 percent risk-weighted sovereign securities. Level 2B consists of corporate debt and municipal obligations that are investment grade under 12 CFR 1, and publicly traded common equities that are part of the Russell 1000 index. Other securities such as asset-backed securities, private-label mortgage-backed securities (MBS), and covered bonds are not eligible as HQLA.²⁷ Table 2 compares levels 1, 2A, and 2B HQLA and summarizes restrictions.

Table 2: HQLA comparison

	Level 1	Level 2A	Level 2B
Asset type	Reserve bank balances and foreign withdrawable reserves U.S. Treasury securities Other securities guaranteed by the U.S. government* Securities guaranteed by a zero percent riskweighted foreign sovereign, Bank of International Settlements, International Monetary Fund, European Central Bank, European Community, or a multilateral development bank* Securities issued by certain sovereigns*	 Securities issued by, or guaranteed as to the timely payment of principal and interest by, a U.S. GSE (Federal National Mortgage Association, Federal Home Loan Mortgage Corporation, Farm Credit System, FHLB) Certain securities guaranteed by a 20 percent risk-weighted foreign sovereign or multilateral development bank and that are not level 1 assets* 	Publicly traded equity securities included in Russell 1000 index or equivalent* Investment grade corporate debt* Investment grade municipal obligations*
Composition cap	No composition cap	Combined level 2A and level 2B assets cannot exceed 40 percent of HQLA.	Level 2B assets cannot exceed 15 percent of HQLA.
Haircut	No haircut	15 percent haircut applied	50 percent haircut applied

^{*} Asset must also be liquid and readily marketable.

²⁷ Refer to 12 CFR 50.20. (Footnote added in version 1.1)

HQLA Operational Requirements

(Section added in version 1.1)

To be included in the numerator HQLA amount, an asset must be one of the eligible level 1, 2A, or 2B asset types and meet certain operational and eligibility criteria. Except for reserve bank balances, foreign withdrawable reserves, and securities issued by or guaranteed by the U.S. government, assets must be liquid and readily marketable to be included in the HQLA amount. A security is liquid and readily marketable if it is traded in an active secondary market with more than two committed market makers, a large number of nonmarket maker participants on both the buying and selling sides of transactions, timely and observable market prices, and a high trading volume.

Management must maintain policies, procedures, and systems that demonstrate the operational capability to monetize HQLA at any time. In addition, policies and procedures should show that eligible HQLA is unencumbered and under the control of the liquidity risk management function (e.g., the Treasury function).

Management must demonstrate that a security is HQLA-eligible throughout the life of the security by periodically monetizing a representative sample of the portfolio. For the most liquid securities, such as U.S. Treasuries, that can be accomplished through the ordinary course of business. Management should outline the frequency of monetization by security type within the bank's LCR policy.

HQLA must be free of any legal, contractual, and regulatory restrictions. Eligible HQLA cannot include assets that the bank received with rehypothecation (banks using, for their own purposes, assets that have been posted by their clients as collateral) rights if the beneficial owner has a contractual right to withdraw the assets without paying more than de minimis remuneration (minimal fee for services provided) in the next 30 calendar days. Assets cannot be designated to cover operational costs.

HQLA Amount

(Section added in version 1.1)

The amount of HQLA in the numerator is the total eligible HQLA held by the bank that meet all the operational requirements and are within the level 2A and 2B compositional caps. To calculate the HQLA amount, the bank sums its level 1, level 2A, and level 2B assets that meet all the operational requirements and then identifies the excess amount above the caps on both day zero and day 30 after unwinding certain secured transactions. The larger of the day zero and day 30 excess amounts are then subtracted from the total of the level 1, level 2A, and level 2B asset amounts, which results in the total HQLA amount. The numerator HQLA amount is calculated as follows:

HQLA Amount

- = Level 1 liquid asset amount + Level 2A liquid asset amount
- + Level 2B liquid asset amount
- max(unadjusted excess HQLA amount, adjusted excess HQLA amount)

Where

Level 1 *liquid asset amount* = *Level* 1 *liquid assets*

Level 2A liquid asset amount = $0.85 \times Level$ 2A liquid assets

Level 2B liquid asset amount = $0.50 \times Level$ 2B liquid assets

Unadjusted excess HQLA amount

= Level 2 cap excess amount + Level 2B cap excess amount

Adjusted excess HQLA amount

- = Adjusted level 2 cap excess amount
 - + Adjusted level 2B cap excess amount

HQLA in the numerator must include transactions that are unwound, which are secured transactions that mature during the 30-day period. ²⁸ "Unadjusted" refers to a bank's HQLA profile on the calculation date (day zero), and "adjusted" refers to a bank's HQLA profile on day 30, after certain secured transactions that mature from day zero to day 30 have been unwound. For example, a bank borrows \$100 through repo, which is secured by GSEs, on T-2 and the repo matures on T+5. At T, management includes the \$100 in cash in the level 1 asset amount (if the cash has been placed in a Reserve Bank balance). Level 2A assets are at 85 percent of fair value, and level 2B are at 50 percent of fair value with level 2A and 2B caps being calculated based on including the \$100 in level 1, which determines unadjusted excess HQLA at T. At T+30, the bank's level 1 amount excludes the \$100 in cash as the repo was unwound at T+5 (-\$100 cash, +\$100 GSEs). Level 2A assets at 85 percent fair value now include \$85 of GSEs.

To calculate the composition caps, management must use the more conservative of unadjusted and adjusted HQLA, that is, subtract the greater of the unadjusted and adjusted "excess" amount. The purpose of using the greater of the unadjusted and adjusted is to prevent a bank from avoiding the level 2 cap limits. The purpose of the unwind for transactions that mature between day zero and day 30 is to prevent a bank from artificially inflating its level 1 assets, thereby expanding its caps, by using short-term transactions. A bank must unwind the following transactions that mature within 30 calendar days of the calculation date: secured funding transactions, secured lending transactions, asset exchanges, and collateralized derivative transactions. A bank does not have to unwind collateralized deposits, including municipal deposits and collateralized corporate trust deposits.

²⁸ Refer to 12 CFR 50.21(f). (Footnote added in version 1.1)

Generally, there are two types of collateralized deposits:

- Public sector, which is a deposit of a state or municipal entity that is secured under applicable law.
- Trust, which is a deposit of a fiduciary secured under 12 CFR 9.10 (national banks) or 12 CFR 150.300-50.320 (federal savings associations).

Collateralized deposits meeting the above definition are not subject to the unwind calculation (adjusted HQLA), and outflow rates vary: zero percent if collateralized by level 1, 15 percent if collateralized by level 2A, and 25 percent if operational. The rate cannot be greater than the equivalent outflow rate for an unsecured deposit.

Total Net Cash Outflows

(Section added in version 1.1)

The LCR denominator contains the total net cash outflows during a stressed 30-day period. The outflow and inflow run-off rates reflect certain standardized stress assumptions. There are multiple categories for both outflow and inflow sources with the denominator. Outflow categories include derivatives, retail, unsecured wholesale, securities, secured lending asset exchange, and broker-dealer segregated. Inflow categories are retail, structured transactions, derivatives, mortgage commitments, commitments, collateral, brokered deposits—retail, unsecured wholesale, unsecured wholesale—operational, debt security buyback, secured funding asset exchange, and foreign central bank borrowing

The total net cash outflows amount is calculated as total cash outflows minus total inflows (subject to inflow cap) plus an add-on for contractual maturity mismatch or a "peak day" calculation. The stressed outflows incorporate a run-off of contractual, behavioral, and contingent funding obligations including

- withdrawals from retail and wholesale deposit accounts.
- reduction in unsecured wholesale funding, short-term secured funding, and structured financing facilities.
- need to post additional collateral as a result of credit rating downgrade and changes in market value of bank's derivatives.
- unscheduled draws on committed credit and liquidity facilities.

Generally, total net cash outflow is the difference between the bank's total expected cash outflows and total expected cash inflows during the 30-day stress period. There are uniform assumptions for run-off and inflow rates across various classes of assets and liabilities. Total expected cash inflows cannot exceed 75 percent of total expected cash outflows. The 75 percent outflow cap on inflows ensures a minimum amount of HQLA in the numerator by limiting the ability to rely on inflows to offset outflows during the 30-day stress period.

A sample of outflow rates by funding category is as follows:

- Retail deposits:
 - Stable, insured (3 percent)
 - Other (10 percent)
- Wholesale deposits:
 - Certain operational deposits (25 percent)
 - Nonfinancial nonoperational (40 percent)
 - Nonoperational financial (100 percent)
- Secured funding: Outflow rates are based on the liquidity of collateral securing the transaction.
- Commitments:
 - Retail (5 percent)
 - Nonfinancial 30 percent)
 - Financial (<100 percent)

Cash inflows only include contractual inflows, including interest payments, from exposures that are fully performing and for which the bank has no reason to expect a default within the 30-day time horizon. Contingent inflows are not included in total net cash inflows. Inflows are calculated by multiplying the specified inflow rate by the respective payment amount. Inflows are capped at 75 percent of outflows, which ensures a minimum HQLA buffer to cover 25 percent of outflows. Total inflows are the lesser of the inflows over the 30 days or 75 percent of the total outflows. The inflow cap is not applied in the maturity mismatch add-on calculation. Some inflows are excluded from the calculation, such as inflows with no contractual maturity date, inflows from HQLA, and inflows due to forward sales of mortgage loans.

Outflows and inflows between a bank and consolidated subsidiary and outflows/inflows between two or more consolidated subsidiaries of the bank are not included in the calculation.

Maturity Mismatches

(Section added in version 1.1)

The maturity mismatch add-on calculates the "peak day" outflow during the 30-day period. It focuses on contractual outflows and inflows as well as overnight funding from financial institutions. It calculates the bank's "peak day" and adjusts for double counting of cash flows by subtracting day 30 net outflow. Day 30 net outflow is subtracted because it is already included in the total net outflows portion of the denominator. There are two parts to the add-on calculation:

- Net cumulative maturity outflow amount, which is the largest net cumulative outflow amount during the 30-day period ("peak day").
- Net day 30 cumulative maturity outflow amount.

Outflows included in the maturity mismatch add-on calculation are brokered deposit retail, unsecured wholesale funding (nonoperational, not from financial entity), unsecured wholesale funding (nonoperational), all other unsecured wholesale funding, secured funding and asset exchange, foreign central bank borrowing, and other contractual outflows. Inflows included in this calculation are retail borrowers, unsecured wholesale, securities, secured lending, and asset exchange.

Each transaction is assigned a maturity date for the LCR calculation. The timing of cash flows in the maturity mismatch calculation is significant and affects the overall calculation. For the purpose of the calculation, an outflow's maturity date is the contractual maturity date or earliest possible date the transaction could occur. For example, "open" (repo/reverse repo) transactions are considered to mature on day one of the calculation. Certain other transactions that do not have maturity dates are assigned a maturity date on the first calendar day after the calculation date, such as unsecured wholesale funding. Other cash flows with no maturity may be placed on day 30 (no impact to add-on). For inflows, the maturity date is the contractual maturity date or latest possible date the transaction could occur.

Optionality is treated in a conservative manner, providing the earliest possible maturity for an outflow and latest possible maturity for an inflow. When considering outflow optionality (whether the option belongs to the counterparty or the bank) in the calculation, the following requirements are in place: if the counterparty holds the option that could reduce maturity, management must assume that the option will be exercised. If the counterparty holds the option that could extend maturity, management must assume that the option will not be exercised. If the bank holds the option that could extend maturity, management must assume that the option will not be exercised. If the bank holds the option that could reduce maturity, management must assume that the option will be exercised at the earliest possible date, except

- if original maturity of the obligation is less than one year at issuance and the option does not go into effect for a period of 180 days following issuance, or
- the counterparty is a sovereign entity, a U.S. GSE, or a public sector entity.

For options subject to a contractually defined notice period, management must determine the earliest possible contractual maturity date regardless of the notice period.

When considering inflow optionality (whether the option belongs to the counterparty or the bank) in the maturity mismatch calculation, the following requirements are in place:

- If the counterparty holds the option that could extend maturity, management must assume that the option will be exercised.
- If the counterparty holds the option that could reduce maturity, management must assume that the option will not be exercised.
- If the bank holds the option that could extend maturity, management must assume that the option will be exercised.
- If the bank holds the option that could reduce maturity, management must assume that the option will not be exercised.

For options subject to a contractually defined notice period, management must determine the latest possible contractual maturity date based on the counterparty using the entire notice period.

Derivatives

(Section added in version 1.1)

Derivative in- and outflows are an important part of the calculation. Given the variability in derivative flows, this part of the calculation takes a historical approach. Management must collect and retain two years of daily derivative data and calculate the absolute value of each consecutive 30 calendar day cumulative net mark-to-market collateral outflow or inflow resulting from derivative transactions realized during the preceding 24 months. They must then select the largest consecutive 30-day period absolute value of cumulative net mark-to-market collateral outflows or inflows.²⁹

Operational Deposits

(Section added in version 1.1)

Operational deposits are considered stickier deposits, so they receive a favorable outflow rate: 5 percent if entirely covered by deposit insurance and 25 percent if not entirely covered by deposit insurance. Nonoperational deposit outflow rates vary by insurance/counterparty: 20 percent if entirely covered by deposit insurance, 40 percent if not entirely covered by deposit insurance and is a nonfinancial counterparty, and 100 percent if not entirely covered by deposit insurance and is a financial counterparty.

There is a multistep process involved in the recognition of operational deposits. To receive the operational deposit outflow rates, management must demonstrate that the deposit is linked to one of 12 specified operational services, illustrate that the deposit meets operational requirements, and calculate the operational balance by subtracting out the excess nonoperational balance. The 12 types of services that qualify as operational services in the LCR are

- payment remittance.
- administration of payments and cash flows related to the safekeeping of investment assets, not including the purchase or sale of assets.
- payroll administration and control over the disbursement of funds.
- transmission, reconciliation, and confirmation of payment orders.
- daylight overdraft.
- determination of intraday and final settlement positions.
- settlement of securities transactions.
- transfer of capital distributions and recurring contractual payments.
- customer subscriptions and redemptions.

²⁹ Refer to 12 CFR 50.32(c). (Footnote added in version 1.1)

- scheduled distribution of customer funds.
- escrow, funds transfer, stock transfer, and agency services, including payment and settlement services, payment of fees, taxes, and other expenses.
- collection and aggregation of funds.

The bank must demonstrate an operational deposit methodology that calculates the core average balance required to maintain the operational service and subtracts out the excess amount, which is the balance above the amount necessary for the operational service. The excess balance is the amount that could be withdrawn by the customer that would still leave sufficient funds to fulfill the ongoing service requirement. The excess amount receives the wholesale unsecured outflow rate based on counterparty type and insurance coverage.

The operational deposit methodology should demonstrate that the deposit is empirically linked to an operational service and should take into account factors such as account volatility of the average balance. The methodology should include an analysis of historical data incorporating account, customer, and service factors to calculate the daily average balance and variance. The analysis should be performed at a level of aggregation appropriate based on customer type, service type, or both with sufficient granularity to assess risk of withdrawal during stress. The higher the level of aggregation, the more conservative the assumptions should be. The bank should provide supporting documentation that justifies the assumptions behind aggregated calculations.³⁰

Table 3 summarizes the criteria that must be met for a deposit to be recognized as an operational deposit.

Table 3: Summary of operational deposit criteria

Criteria summary	Citation
The related operational services are performed pursuant to a legally binding written agreement and termination of the agreement is subject to a minimum 30-day notice period, or	12 CFR 50.4(b)(1)
the customer providing the deposit would incur significant contractual termination costs or switching costs.	
The deposit is held in an account designated as an operational account.	12 CFR 50.4(b)(2)
The customer holds the deposit for the primary purpose of obtaining the operational services.	12 CFR 50.4(b)(3)
The deposit account is not designed to create an economic incentive for the customer to maintain excess funds in the account.	12 CFR 50.4(b)(4)
The bank demonstrates that	12 CFR 50.4(b)(5)
the deposit is empirically linked to the operational services, and	
the bank has a methodology that takes into account the volatility of the average balance for identifying any excess amount, which must be excluded from the operational deposit amount.	
The deposit is not provided in connection with prime brokerage services.	12 CFR 50.4(b)(6)
The deposit is not from a depository institution (i.e., correspondent)	12 CFR 50.4(b)(7)

³⁰ Refer to 12 CFR 50.32. (Footnote added in version 1.1)

LCR Management

(Section added in version 1.1)

The LCR is just one component of liquidity risk management and should be integrated into the bank's existing liquidity risk management framework. It provides supervisory specified stress scenarios and is not intended to replace bank-specific liquidity stress scenarios. The CFP, audit process, and existing liquidity policies/procedures should be updated to address the LCR, including the bank's liquidity plan should the bank drop below the minimum LCR requirement. The LCR must be calculated at the same time each business day, which management may select.³¹

The LCR calculation is a complex one and typically warrants significant system development and technology infrastructure. Treasury data, systems, liquidity risk management processes, data analytics, data quality, and reporting are critical elements in supporting the daily LCR calculation. Sourcing of off-balance-sheet exposures and contingent commitments from credit systems also need to be taken into consideration. Daily calculation and reporting requirements increase the scale and complexity of treasury systems.

Policies and Procedures

(Section added in version 1.1)

Bank policies should show that eligible HQLA is under the control of the management function charged with managing liquidity risk. The bank must implement and maintain policies and procedures that determine the composition of its eligible HQLA by identifying the eligible HQLA by legal entity, geographical location, currency, account, or other relevant identifying factors. The bank must also ensure the appropriate diversification of eligible HQLA by asset type, counterparty, issuer, currency, borrowing capacity, or other factors associated with the liquidity risk of the assets. Eligible HQLA methodologies must be documented so that results are consistent for determining the bank's eligible HQLA. Management should be able to show assets with similar operational characteristics that are categorized as either HQLA eligible or non-HQLA eligible consistently across assets and time. Examiners should be cautious of assets that switch back and forth from HQLA to non-HQLA.

³¹ Refer to 12 CFR 50.10(a). (Footnote added in version 1.1)

³² Refer to 12 CFR 50.22(a)5. (Footnote added in version 1.1)

LCR Shortfall

(Section added in version 1.1)

Management must notify the OCC on any day the LCR falls below the minimum requirement.³³ If the LCR is below minimum for three consecutive days or the bank is otherwise materially noncompliant with the rule, management must submit a liquidity plan for achieving compliance. The liquidity plan must include³⁴

- an assessment of the bank's liquidity position.
- actions the bank has taken and will take to comply with the LCR requirements.
- a plan for adjusting the bank's risk profile, risk management, and funding sources to achieve full compliance with LCR requirements.
- a plan for remediating any operational or management issues that contributed to shortfall.
- estimated time frame for achieving compliance with LCR requirements
- a commitment to report to the OCC not less than weekly on progress being made under the plan.

The rule provides discretion to take additional supervisory or enforcement actions to address noncompliance.³⁵ Supervisory actions should not discourage or deter a banking organization from using its HQLA when necessary to meet unforeseen liquidity needs.

Net Stable Funding Ratio

(Section added in version 1.1)

This section applies only to category I and II banking organizations and category III banking organizations with more than \$75 billion in weighted STWF. A reduced NSFR requirement, calibrated at 85 percent of the full NSFR requirement, applies to category III banking organizations with less than \$75 billion in STWF, and a requirement of 70 percent of the full NSFR requirement applies to category IV banking organizations with \$50 billion or more in STWF. The NSFR rule does not apply to federal branches and agencies.

The NSFR rule requires banks to maintain stable funding structures based on the composition of their assets, derivative exposures, and commitments. It is designed to limit overreliance on unstable funding sources, such as STWF, and restricts a bank's ability to fund illiquid assets with unstable funding.

³³ Refer to 12 CFR 50.40(a). (Footnote added in version 1.1)

³⁴ Refer to 12 CFR 50.40(b). (Footnote added in version 1.1)

³⁵ Refer to 12 CFR 50.40(c). (Footnote added in version 1.1)

³⁶ Refer to 12 CFR 50.1(b). (Footnote added in version 1.1)

The NSFR rule requires a bank to maintain an amount of available stable funding (ASF) that is greater than or equal to the amount of required stable funding (RSF) on an ongoing basis. The NSFR is calculated as follows:

$$NSFR = \frac{Available\ Stable\ Funding\ Amount}{Required\ Stable\ Funding\ Amount}$$

A bank calculates its ASF amount by applying standardized weightings (ASF factors) to the bank's equity and liabilities based on expected stability. Similarly, the bank calculates its RSF amount by applying standardized weightings (RSF factors) to its assets, derivative exposures, and commitments based on their liquidity characteristics. Banks are required to comply with the NSFR rule as of the effective date of July 1, 2021, by maintaining a minimum NSFR equal to or greater than 1.0 on an ongoing basis.³⁷ (Disclosure requirements are imposed on the holding company and must be satisfied on a quarterly basis.)

NSFR liabilities and assets are assigned ASF and RSF factors based on characteristics that reflect their liquidity and stability over the NSFR one-year time horizon. The NSFR employs three maturity "buckets" to assign RSF and ASF factors based on whether an asset or liability matures in less than six months, in six months to one year, or in more than one year.

The NSFR is meant to complement the LCR. Along with the LCR, the NSFR framework originated with the Basel III international regulatory accord.

Available Stable Funding

(Section added in version 1.1)

ASF is measured based on the broad characteristics of the relative stability of a bank's funding sources, including the contractual maturity of its liabilities and the differences in the propensity of different types of funding providers to withdraw their funding. ASF factors represent the stability of funding over the one-year time horizon and are assigned based on three characteristics: (1) funding tenor, (2) funding type, and (3) counterparty type. The bank's regulatory capital and liabilities are assigned an ASF factor of either 100 percent, 95 percent, 90 percent, 50 percent, or zero percent. Regulatory capital and long-term liabilities that satisfy certain requirements are assigned a 100 percent ASF factor that represents the highest level of stability. The sum of the carrying value of the bank's regulatory capital and liabilities, multiplied by the applicable ASF factors, determines the bank's ASF amount.³⁸

³⁷ Refer to 12 CFR 50.100(a). (Footnote added in version 1.1)

³⁸ Refer to 12 CFR 50.103 and 12 CFR 50.104. (Footnote added in version 1.1)

Required Stable Funding

(Section added in version 1.1)

RSF is measured based on the broad characteristics of the liquidity risk profile of a bank's assets and off-balance-sheet exposures. RSF factors are assigned based on the following characteristics relating to their expected liquidity over the one-year time horizon: (1) credit quality, (2) tenor, (3) type of counterparty, (4) market characteristics, and (5) encumbrance. Balance sheet assets, derivatives, and off-balance-sheet commitments are assigned an RSF factor of either 100 percent, 85 percent, 65 percent, 50 percent, 15 percent, 10 percent, 5 percent, or zero percent. The RSF amount is the sum of the carrying values of a bank's assets and the undrawn amounts of a bank's credit and liquidity facilities, in each case multiplied by the applicable RSF factor, and the bank's derivatives RSF amount, as described further below.³⁹

Encumbered Assets

(Section added in version 1.1)

Assets are considered encumbered if they are subject to legal, regulatory, contractual, or other restrictions on the bank's ability to monetize the asset. In addition, an asset is considered encumbered if the asset is pledged, explicitly or implicitly, to secure or to provide credit enhancement to any transactions, with an exception for transactions with a central bank or U.S. GSE when potential credit secured by the asset is not currently extended to the bank and the pledged asset is not required to support access to the central bank's payment services.

The RSF for encumbered assets varies by asset type and the term of encumbrance, but encumbered assets typically receive a higher RSF factor than unencumbered assets. Assets encumbered for six months to one year are assigned a minimum RSF of 50 percent. If an asset type has an RSF of less than 50 percent when unencumbered, it would be applied a 50 percent RSF when encumbered for six months to one year. Those assets with an RSF higher than 50 percent when unencumbered would receive the same RSF when encumbered for six months to one year. Assets encumbered over one year receive an RSF of 100 percent and assets unencumbered for less than six months are treated as unencumbered.

Derivatives

(Section added in version 1.1)

Derivative ASF and RSF are calculated separately from other assets, liabilities, and commitments. There are three components to the NSFR derivative framework:⁴⁰

³⁹ Refer to 12 CFR 50.105 and 12 CFR 50.106. (Footnote added in version 1.1)

⁴⁰ Refer to 12 CFR 50.107. (Footnote added in version 1.1)

- 1. Current net value component: The bank must determine the asset or liability value of each derivative transaction and each qualifying netting set. The bank then sums its derivatives asset values to determine its total derivatives asset amount and separately sums its derivatives liability values to determine its total derivatives liability amount. The bank then calculates its overall NSFR derivatives asset amount or NSFR derivatives liability amount by calculating the difference between its total derivatives asset amount and its total derivatives liability amount. If a covered company's total derivatives asset amount exceeds its total derivatives liability amount, the covered company would have an NSFR derivatives asset amount. The final rule assigns either a 100 percent RSF factor to a covered company's NSFR derivatives asset amount or a zero percent ASF factor to a covered company's NSFR derivatives liability amount.
- 2. **Initial margin:** Initial margin posted by the bank to a central counterparty is assigned an RSF of 85 percent unless the posted asset is assigned to a higher RSF category in which case it would be assigned the higher RSF.
- 3. **Potential valuation change:** An additional 100 percent RSF is assigned to 5 percent of the gross derivative habilities amount when calculated as if no variation margin had been exchanged and no settlement payments had been made to cover future funding risk from mark-to-market movements requiring posting of collateral.

NSFR Remediation

(Section added in version 1.1)

A bank must notify the OCC within 10 business days by written notice following the date that any event has occurred that has caused or would cause the bank's NSFR to fall below the minimum requirement. Management must submit a liquidity plan for achieving compliance that includes (1) an assessment of the bank's liquidity position; (2) actions management has taken and will take to comply with the rule, and a plan for adjusting the bank's risk profile, risk management, and funding sources to achieve full compliance; (3) remediation of any operational or management issues that contributed to the shortfall; and (4) an estimated time frame for achieving compliance. The bank would be required to report to the OCC not less than monthly on its progress toward achieving full compliance until its NSFR is equal to or greater than 1.0. The rule provides the OCC with discretion to take additional supervisory or enforcement actions to address noncompliance.⁴¹

⁴¹ Refer to 12 CFR 50.110. (Footnote added in version 1.1)

Examination Procedures

(Section updated in version 1.1)

This booklet contains expanded procedures for examining specialized activities or specific products or services that warrant extra attention beyond the core assessment contained in the "Community Bank Supervision," "Large Bank Supervision," and "Federal Branches and Agencies Supervision" booklets of the *Comptroller's Handbook*. Examiners determine which expanded procedures to use, if any, during examination planning or after drawing preliminary conclusions during the core assessment. This booklet also contains supplemental procedures for assessing a bank's compliance with LCR and NSFR requirements.

Scope

These procedures are designed to help examiners tailor the examination to each bank and determine the scope of the liquidity examination. This determination should consider work performed by internal and external auditors and other independent risk control functions and by other examiners on related areas. Examiners need to perform only those objectives and steps that are relevant to the scope of the examination as determined by the following objectives. Seldom will every objective or step of the expanded procedures be necessary.

Objective: To determine the scope of the examination of liquidity and identify examination objectives and activities necessary to meet the needs of the supervisory strategy for the bank.

- 1. Review the following sources of information and note any previously identified problems related to liquidity that require follow-up:
 - Supervisory strategy
 - Examination scope memorandum
 - OCC's information system
 - Previous reports of examination and work papers
 - Internal and external audit reports and work papers
 - Bank management's responses to previous reports of examination and audit reports
 - Customer complaints and litigation
- 2. Obtain the results of such reports as the Uniform Bank Performance Reports (UBPR) and other OCC reports and analytical tools.
- 3. Obtain and review policies, procedures, and reports bank management uses to supervise asset securitization, including internal risk assessments.
- 4. In discussions with bank management, determine if there have been any significant changes (for example, in policies, processes, personnel, control systems, third-party relationships, products, services, delivery channels, volumes, markets, and geographies) since the prior examination of liquidity.

- 5. Based on an analysis of information obtained in the previous steps, as well as input from the examiner-in-charge (EIC), determine the scope and objectives of the liquidity examination.
- 6. Select from the following examination procedures the necessary steps to meet examination objectives and the supervisory strategy.



Quantity of Risk

Conclusion: The quantity of each associated risk is (low, moderate, or high).

Objective: To determine the impact of a bank's overall financial condition on the liquidity risk profile.

- 1. Review factors that influence credit-sensitive funds providers at the bank level. Consider
 - current asset quality and potential deterioration.
 - poor earnings performance.
 - negative media attention.
 - rating agency watch or downgrade announcements.
 - legal restrictions, such as those on brokered deposits, interbank liabilities, pass-through deposit insurance, Federal Reserve discount window borrowing, and prompt corrective action by regulators.
 - whether a waiver from the FDIC for accepting brokered deposits is required, and, if it is, whether it has been obtained and that other legal requirements have been met, including any restrictions on aggregate brokered deposit use.
 - characteristics of the bank's customers, such as whether the bank is oriented toward wholesale or retail, the duration of banking relationships, the proportion of customers using more than one product, the customer funds flow cycle, and demographics.
 - other economic circumstances in the bank's market or trade area.

Objective: To determine the impact of the bank's organizational structure on the quantity of liquidity risk.

- 1. If the bank belongs to a multibank holding company, the primary review of liquidity and funding should be on a consolidated basis.
 - Apply the appropriate core and supplemental procedures included in this booklet to your review of the consolidated multibank liquidity management system.
- 2. Review the parent company's financial condition. Determine
 - whether there are short-term liquidity gaps that the parent may have difficulty funding.
 - the strength of the parent company's cash and liquid asset positions.
 - legal restrictions, such as those related to (Updated in version 1.1)
 - loans to affiliates (12 USC 371c)
 - dividend restrictions (national banks: 12 USC 56 and 60, subpart E of 12 CFR 5; federal savings associations: 12 CFR 5.55).

- capital needs of affiliate banks that may draw on the resources of the parent or, conversely, affiliate banks with very high capital levels.
- 3. Determine the level of risk posed by affiliates. Consider
 - any trends in the consolidated liquidity management of cash flows between banks or other affiliates.
 - short-term liquidity gaps or other funding or capital needs at an affiliate.
 - any surplus liquidity at affiliates.
- 4. Review the following indicators that the parent bank or any affiliates are viewed adversely in the market:
 - Paying premiums over market (peer) rates on liabilities and capital
 - Reduced volume of traditional liability sources
 - Reductions in available liability maturities
 - Significant liability restructuring; for example, a shift from domestic to foreign funding that is not consistent with strategic plans or objectives
 - Political divisiveness (within the bank or holding company) that impedes prudent liquidity practices
 - Rating watch or downgrade
 - Widening debt spreads relative to bonds of similar credit risk and tenor

Objective: To determine the impact of the use of public funds on the quantity of liquidity risk.

- 1. Review public funds and the bank's method of acquiring such funds to determine the profitability, stability, and rate sensitivity of these accounts. Consider
 - reasons for the acquisition and use of these funds.
 - provider's credit and rate sensitivity.
 - potential for purchasing public debt.
 - interest rate the bank will pay relative to other funding sources and asset yields.
 - pledging requirements and management's controls over collateral availability.
 - pricing policies.
 - any interest-sensitive deposit products (those with variable rates, floors, or ceilings on interest paid, for example).

Objective: To determine the impact of nontraditional deposit sources on the bank's liquidity profile.

- 1. Review deposits gathered by nontraditional means (e.g., broker, internet listing service, or other deposit-gathering or -splitting network). Determine
 - the bank's level of reliance on this funding source.
 - the stability and rate sensitivity of these deposits.

- management's ability to monitor and control both the inflow and outflow of funds generated via nontraditional methods
- the use of these funds and the bank's ability to deploy them profitably and without undue risk.
- the effectiveness of management reporting and controls over concentrations, collateral requirements, and rollover risk.
- compliance with third-party requirements, including maintaining minimum external and regulatory ratings, and capital adequacy.
- any competitive pressures, economic conditions, or other factors that may affect the gathering and retention of these deposits.

Objective: To determine the impact of securitization activities on the quantity of liquidity risk.

- 1. Review the bank's asset securitization activities. Examine
 - the role of securitization, if any, in funding activities and plans.
 - securitization performance.
 - securitization trigger reports to determine risk of funding early amortization or termination.
 - the impact of general market or bank-specific circumstances on the acceptance of the bank's securitizations in the marketplace.
 - contingencies, early amortization, or repurchase risk by reviewing securitization agreements.

Objective: As applicable, determine the impact of overdrafts and uncollected funds on the bank's liquidity risk exposure.

- 1. Cross-reference overdraft and uncollected funds reports to credit line slips of the various loan departments. Examine credit files on significant overdrafts and depositors who frequently draw significant amounts against uncollected funds that were not included in the sample reviewed by the loan portfolio management examiner. Ask management to charge uncollectible overdrafts to the reserve for possible loan losses. Submit a list of overdrafts considered "loss" and the total amounts overdrawn 30 days or more to the examiner assigned to loan portfolio management.
- 2. Determine whether formal overdraft agreements exist. Obtain the trial balance, or list of agreements, and reconcile it to credit line slips of various loan departments. When formal overdraft agreements are not included in the loan portfolio management examiner's sample, review credit files on significant formal agreements.

Objective: To determine the impact of possible contingent risk related to loan sales and participations on the bank's liquidity risk profile.

1. Determine, from consultation with the examiners assigned to loan portfolio management, that the following schedules were reviewed in the lending departments and that there was no endorsement, guarantee, or repurchase agreement that would constitute a borrowing.

Review

- participations sold.
- loans sold in full since the preceding examination.

Objective: To determine the reliance on financial market-based funding sources and the risks posed by these activities.

- 1. Determine the bank's reliance on products and programs whose funds are obtained from financial market investors or whose underlying collateral is traded through primary or secondary financial market channels (e.g., corporate debt, trust-preferred securities, asset-backed commercial paper conduits, covered bonds, structured investment vehicles, and other market-based asset sales and distribution programs). Review
 - recent issuance volume trends.
 - the performance and quality of underlying assets.
 - changes in the market's acceptance of specific bank issues or issues originated by other market participants and management's efforts to mitigate or address any concerns.
 - changes in the market's appetite for the collateral underlying these programs.
 - trends in interest rates and comparison of spreads to other similar market issuances.
 - management's assessment of the degree of contractual or noncontractual funding support for these facilities that may be required by the bank under a variety of market and economic conditions.
 - the adequacy of the bank's contingency funding and planning for liquidity needs during significant market disruptions or times of stress.



Quality of Risk Management

Conclusion: The quality of risk management is (strong, satisfactory, insufficient, or weak).

The conclusion on risk management considers all risks associated with liquidity.

Objective: To determine whether the contingency funding plan is commensurate with the risk profile of the bank.

- 1. Review the liquidity CFP and the minutes of ALCO meetings and board meetings, and discuss with management the adequacy of the bank's contingent planning processes for liquidity. Determine whether the planning process incorporates
 - customization of the CFP to fit the bank's liquidity risk profile.
 - identification of potential sources and uses of liquidity under stress events, including all material on- and off-balance-sheet cash flows and their related effects.
 - regular use of stress testing for a range of bank-specific and market-wide events across multiple time horizons.
 - breadth of potential stress triggers and events and the analyses of various levels of stress to liquidity that can occur under defined scenarios.
 - quantitative assessment of short- and intermediate-term funding needs in stress events.
 - the reasonableness of the assumptions used in forecasting potential contingent liquidity needs and the frequency of management's review of these assumptions to ensure that they remain valid.
 - comprehensiveness in forecasting cash flows under stress conditions, including the incorporation of off-balance-sheet cash flows.
 - use of contingent liquidity risk triggers to monitor, on an ongoing basis, the potential for contingent liquidity events.
 - assessment of the level of severity, timing, and duration of the stress event.
 - consideration of the limitations of payment systems and their operational implications to the bank's ability to access contingent funding.
 - operating policies and procedures to be implemented in stress events, including assignment of responsibilities for communicating with various stakeholders.
 - prioritization of actions for responding to stress situations.

Objective: To determine whether management's deposit development and retention program is adequate and whether this program is consistent with the overall strategic plan and budget.

- 1. Determine whether the bank's deposit marketing strategy is reasonable. Consider
 - whether indications are that the bank's product offerings are responsive to customer needs.

- current market share and goals for maintaining or increasing market share.
- the bank's marketing goals and the staff members responsible for meeting those goals.
- the bank's anticipated deposit structure and interest costs of such a structure.
- a periodic comparison of performance with projections, including periodic formal or informal reports to management on results and the accuracy of cost projections.
- consistency of the bank's overall strategic plan with its budget.

Objective: To assess the adequacy of liquidity risk management information systems.

- 1. Review liquidity risk management policies, procedures, and reports. Then discuss with management the frequency and comprehensiveness of liquidity risk reporting for various levels of management responsible for monitoring and managing liquidity risk. Considerations should include the following:
 - Management's need to receive reports that
 - determine compliance with limits and controls.
 - evaluate the results of past strategies.
 - assess the potential risks and returns of proposed strategies.
 - identify the major changes in a bank's liquidity risk profile.
 - consolidate the liquidity position for the bank and all significant subsidiaries.
 - The need for the reporting system to be flexible enough to
 - quickly collect and edit data, summarize results, and adapt to changing circumstances or issues.
 - increase the frequency of preparation as conditions deteriorate or the need arises.
 - The need for reports to focus properly on monitoring liquidity and supporting decision making. Such reports often help bank management to monitor
 - sources and uses of funds, facilitating the evaluation of trends and structural balance-sheet changes.
 - contingency funding plans.
 - projected cash flow or maturity gaps, identifying potential future liquidity needs.
 Reports should show projections using both contractual maturities (original maturity dates) and behavioral maturities (maturities attributable to the expected behaviors of customers).
 - consolidated large funds providers, identifying customer concentrations. Reports should identify and aggregate major liability instruments used by large customers in the consolidated bank.
 - the cost of funds from all significant funding sources, enabling management to do a quick cost comparison.

Objective: To assess the adequacy of internal controls surrounding the liquidity risk management process.

- 1. Determine whether the board and senior management have established clear lines of authority and responsibility for monitoring adherence to policies, procedures, and limits. Review policies, procedures, and reports to ascertain whether the bank's
 - measurement system adequately captures and quantifies risk.
 - limits are appropriately defined, communicated to management, and routinely compared to actual liquidity measures.
- 2. Determine whether internal controls and information systems are adequately tested and reviewed by ascertaining whether the bank's
 - risk measurement tools are accurate, independent, and reliable.
 - frequency of testing of controls is adequate given the level of risk and sophistication of risk management decisions.
 - reports provide relevant information, including comments on major changes in risk profiles.
- 3. Determine whether the liquidity management function is audited internally, or externally, or whether it is evaluated by the risk management function. Also ascertain whether the audit or evaluation is independent and of sufficient scope by determining
 - whether audit findings and management responses to those findings are fully documented and tracked for adequate follow-up.
 - whether line management is held accountable for unsatisfactory or ineffective followup.
 - whether risk managers give identified material weaknesses appropriate and timely attention.
 - whether actions taken by management to deal with material weaknesses have been verified and reviewed for objectivity and adequacy by senior management or the board.
 - that the board and senior management have established adequate procedures for ensuring compliance with applicable laws and regulations.

Objective: To determine the adequacy of procedures and controls over wholesale funding activities.

- 1. Determine whether the bank maintains subsidiary records for each type of borrowing, including proper identification of the obligee.
- 2. Determine whether corporate borrowing resolutions are properly prepared as required by creditors and whether copies are on file for reviewing personnel.
- 3. Determine whether any area has inadequate supervision or poses risk.

- 4. Determine whether subsidiary records are reconciled with the general ledger accounts at an interval consistent with borrowing activity, and that reconciling items are investigated by persons who do not also
 - handle cash.
 - prepare or post to the subsidiary records.
- 5. Determine whether individual interest computations are checked by persons who do not have access to cash.
- 6. Determine whether an overall test of the total interest paid is made by persons who do not have access to cash.
- 7. Determine whether payees on the checks are matched to related records of debt, note, or debenture owners.

Objective: To determine compliance with the terms of wholesale funding agreements.

- 1. If the bank engages in any form of wholesale funding with written agreement(s),
 - determine whether the bank is in compliance with those terms.
 - review terms of past and present borrowing agreements for indications of a deteriorating credit position by noting
 - recent substantive changes in borrowing agreements.
 - increases in collateral to support borrowing transactions.
 - a general shortening of maturities.
 - interest rates exceeding prevailing market rates.
 - frequent changes in lenders.
 - large fees paid to money brokers.

Objective: To assess the adequacy of controls over liquidity exposure associated with foreign currency.

- 1. Determine whether the bank has a measurement, monitoring, and control system for its liquidity positions in the major currencies in which it is active.
- 2. Determine whether the bank has undertaken a separate analysis of its strategy for each currency individually.
- 3. Determine whether the bank has appropriately defined and regularly reviewed limits on the size of its cash flow mismatches over specified time horizons for foreign currencies in aggregate and for each significant individual currency in which the bank operates.

Objective: To determine whether the bank's public disclosure (e.g., quarterly or annual public financial statements) practices are adequate and do not adversely affect the bank's liquidity position.

- 1. Determine whether the bank has a process in place that ensures that there is an adequate level of disclosure of information about the bank in order to manage public perception of the organization and its soundness.
- 2. Determine whether other factors have a material effect on liquidity risk exposure. Consider the potential impact of institutional trends such as asset growth, asset quality, earnings trends, and market risk exposures (both interest-rate risk in the banking book and trading book exposures). Review also business-line operational considerations and the potential for legal and reputation risk.

Objective: To determine whether processes for managing risk exposures to correspondents and processes for complying with Regulation F (12 CFR 206, "Limitations on Interbank Liabilities")⁴² are adequate. For more information, refer to OCC Bulletin 2010-16, "Correspondent Concentration Risks."

- 1. Review OCC and internal bank reports to identify any undue concentration of risk created by interbank credit exposure. Consider
 - exposures greater than 25 percent of capital.
 - liability funding concentrations with significant counterparties.
 - exposures as a percentage of total assets.
 - interbank assets placed with correspondents whose financial condition is deteriorating.
- 2. Request bank files relating to exposures to correspondents, as defined in the "Prudential Standards" section of Regulation F (12 CFR 206.3), and evaluate
 - documentation demonstrating that the bank has periodically reviewed the financial condition of all correspondents to which it has significant exposure. The documentation should address the levels of the correspondent's capital, nonaccrual and past-due loans and leases, earnings, and other matters pertinent to its financial condition.
 - information from the bank indicating the levels of exposures to correspondents as measured by its internal control systems. (For smaller banks this information may include correspondent statements and a list of securities held in safekeeping for the bank by the correspondent.)
- 3. Review the information obtained in the preceding step for reasonableness based on discussions with examiners of other banking activities and review of their findings. Consider
 - asset management

⁴² The purpose of this regulation is to limit the risks that the failure of a depository institution (foreign or domestic) would pose to insured depository institutions. "Exposure" includes all types of banking transactions that create a risk of nonpayment or delayed payment between institutions. "Correspondent" excludes commonly controlled institutions.

- computer services
- payment systems and funds transfer activities
- private placements
- international department activities
- off-balance-sheet products (including derivatives)
- 4. Request a list of all correspondents to which the bank regularly has credit exposure, as defined in the "Credit Exposure" section of Regulation F (12 CFR 206.4), equal to more than 25 percent of capital for a specified length of time. Review the bank's files to determine whether
 - the capital levels of correspondents are monitored quarterly.
 - those banks are adequately capitalized as defined by Regulation F.
 - credit exposure to correspondents at risk of dropping below the adequately capitalized level could be reduced to an amount equal to 25 percent of capital or less in a timely manner.
- 5. Determine whether the bank maintains accounts at foreign institutions or whether foreign institutions maintain accounts at the bank. If so, determine whether the compliance examination tested for compliance with 12 CFR 21.21 and 31 CFR Chapter X, and policies that address the collection of customer background information.
- 6. Determine whether the bank has significant exposure to a correspondent because of transaction risks, such as extensive reliance on a correspondent for data processing. If so, determine whether the bank has addressed those risks.
- 7. Confirm that the bank's process for monitoring significant exposure (especially for correspondents that are less than adequately capitalized or financially deteriorating) is appropriate. Consider
 - type and volatility of exposure.
 - extent to which the exposure approaches the bank's internal limits
 - condition of the correspondent. Also consider
 - capital.
 - nonaccrual and past-due loans and leases.
 - earnings.
 - other relevant factors.
- 8. For credit exposure to correspondents that are adequately capitalized, review the bank's monitoring process to determine whether
 - management obtains quarterly information to determine its correspondent's capital levels.
 - management monitors overnight credit exposure.
 - the monitoring frequency is adequate.

- 9. Determine how often the bank reviews the financial condition of institutions to which it has very large or long-term exposure and how often it reviews institutions whose financial condition is deteriorating.
- 10. Determine whether the frequency of these reviews is adequate for the level of exposure and financial condition of the correspondent.

11. Determine whether the bank

- relies on another party (such as its holding company, a bank rating agency, or another correspondent) to provide financial analysis of a correspondent. If so, verify that the bank's board of directors reviewed and approved the assessment criteria used by that party.
- relies on another party to select or monitor its correspondents. If so, verify that the bank's board of directors reviewed and approved the selection criteria used.
- relies on a correspondent to choose other correspondents to whom the bank lends federal funds. If so, verify that the bank's board of directors reviewed and approved the selection criteria used.
- evaluates the creditworthiness of each correspondent and the appropriate level of exposure to a correspondent whose financial condition is deteriorating.

Objective: To determine compliance with applicable laws and regulations regarding deposit accounts. (If there is a concurrent consumer compliance examination, coordinate with the examiner assigned to compliance with deposit regulations when carrying out procedures. For examination procedures regarding consumer protection-related laws and regulations, refer to the *Consumer Compliance* series of *Comptroller's Handbook* booklets and interagency consumer compliance examination procedures.) (Updated in version 1.1)

1. Assess the bank's compliance with 12 CFR 337.6, "Brokered Deposits." If the bank is below the "well-capitalized" capital category, assess compliance with brokered deposit restrictions and rate caps.

Conclusions

Conclusion: The aggregate level of each associated risk is (low, moderate, or high).

The direction of each associated risk is (increasing, stable, or decreasing).

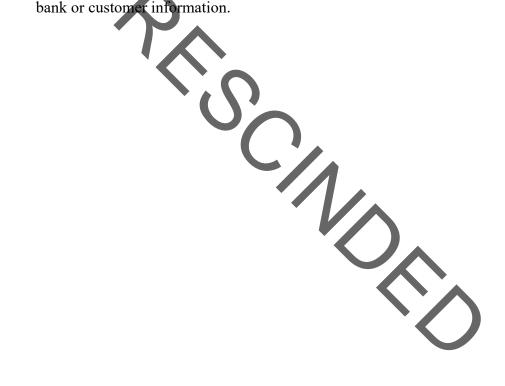
Objective: To determine, document, and communicate overall findings and conclusions regarding the examination of liquidity.

- 1. Determine preliminary examination findings and conclusions and discuss with the EIC, including
 - quantity of associated risks (as noted in the "Introduction" section).
 - quality of risk management.
 - aggregate level and direction of associated risks.
 - overall risk in liquidity.
 - violations and other concerns:

Summary of Risks Associated With Liquidity					
	Quantity of risk	Quelity of risk pranz gement	Aggregate level of risk	Direction of risk	
Risk category	(Low, moderate, high)	(Weak, insufficient, satisfactory strong)	(Low, moderate, high)	(Increasing, stable, decreasing)	
Credit					
Interest rate					
Liquidity					
Price					
Operational					
Compliance					
Strategic					
Reputation					

- 2. If substantive safety and soundness concerns remain unresolved that may have a material adverse effect on the bank, further expand the scope of the examination by completing verification procedures.
- 3. Discuss examination findings with bank management, including violations, recommendations, and conclusions about risks and risk management practices. If necessary, obtain commitments for corrective action.

- 4. Compose conclusion comments, highlighting any issues that should be included in the report of examination. If necessary, compose matters requiring attention and violation write-ups.
- 5. Update the OCC's information systems and any applicable report of examination schedules or tables.
- 6. Document recommendations for the supervisory strategy (e.g., what the OCC should do in the future to effectively supervise liquidity in the bank, including time periods, staffing, and workdays required).
- 7. Update, organize, and reference work papers in accordance with OCC policy.
- 8. Appropriately dispose of or secure any paper or electronic media that contain sensitive bank or customer information.



Supplemental Examination Procedures

Liquidity Coverage Ratio Examination Procedures

(Section added in version 1.1)

These procedures only apply to banks that are required to compute the LCR.

Examiners should determine LCR compliance by assessing the classification of outflows/inflows, assessing the operational deposit methodology and excess calculation, and reviewing treasury control over HQLA operational requirements. Monitoring changes in bank investment mix and funding structure such as increased usage of FHLB advances, increased debt issuance, or shifting to lower run-off funding categories, is essential. Examiners should review short-term transactions for potential strategies that would inflate HQLA (increased repo/reverse repo or commercial paper) and transactions just outside the LCR 30-day calculation window (e.g., 31-day commercial paper). Examiners should monitor LCR volatility by assessing movement of peak maturity mismatch during the month and large changes on certain days of the month.

Objective: Determine whether oversight provided by board and senior management is effective to ensure ongoing compliance with LCR requirements.

- 1. Determine whether reporting and escalation processes are in place to inform the board when a bank's LCR falls below the legal requirement.
- 2. Determine whether the bank's liquidity policy or CFP formalize key roles and responsivities for the following:
 - supervisory notification of LCR breaches.
 - development of regulatory liquidity compliance plans
- 3. Assess the adequacy of internal audit coverage and the extent to which material control or reporting deficiencies are properly reported to the audit committee and remediation plans are executed.

Objective: Determine whether the bank can effectively manage and maintain HQLA at a level and composition sufficient to cover net cash outflows over a prospective 30-day horizon.

1. Evaluate the bank's framework used to determine whether assets meet the definition and eligibility requirements of "unencumbered." ⁴³ Consideration should be given to all potential triggers of encumbrance on a daily frequency and at an instrument-level basis including

⁴³ Refer to 12 CFR 50.22. (Footnote added in version 1.1)

- rehypothecation rights.
- legal entity restrictions.
- U.S. Securities and Exchange Commission 15c3-3 accounts.
- intraday impacts or constraints relative to the LCR calculation time.
- 2. Assess the bank's aggregation and reporting capabilities to monitor HQLAs from various perspectives and levels of granularity on a daily frequency including
 - appropriate instrument level information.
 - correct aggregation of affiliate and subsidiary LCR with intracompany limitations.
 - identification of known lockups at local jurisdictional level.
 - composition by asset class and how management ensures appropriate bucketing of level 2A versus level 2B liquid assets.
 - appropriate level 2 caps.⁴⁴
- 3. Evaluate the bank's framework used to demonstrate operational capability to monetize the HQLA by (1) maintaining appropriate procedures and systems to monetize any HQLA at any time in accordance with relevant standard settlement periods and procedures; and (2) periodically monetizing a sample of HQLA that reasonably reflects the composition of eligible HQLA, including with respect to asset type, maturity, and counterparty characteristics. Consider the following:
 - Conceptual and operational soundness of methods employed.
 - Frequency of sampling.
 - Scope of sampling including consideration for differing liquidity profiles across asset classes and within different sectors of the same class.
 - If the bank uses existing dealer sales activities or secured financing transactions to demonstrate monetization, determine whether the activities are part of business as usual and occur on a regular basis in liquid markets.
 - Reasonableness of sampling methodologies for level 2A and 2B assets.
 - How management determines that each asset class meets the definition of "liquid and readily marketable" with specific focus on level 2A and 2B.
 - Potential market effects of transacting in size even for highly liquid securities with consideration for market conditions during times of stress.
- 4. Determine whether HQLAs are maintained under effective control by the management function responsible for liquidity risk (e.g., the treasury function).⁴⁶

⁴⁴ Refer to 12 CFR 50.21. (Footnote added in version 1.1)

⁴⁵ "Liquid and readily marketable" means, with respect to a security, that the security is traded in an active secondary market with (1) more than two committed market makers; (2) a large number of nonmarket maker participants on both the buying and selling sides of transactions; (3) timely and observable market prices; and (4) a high trading volume. Refer to 12 CFR 50.3. (Footnote added in version 1.1)

⁴⁶ Refer to 12 CFR 50.22. (Footnote added in version 1.1)

5. Assess the bank's short-term transactions for potential strategies that would inflate HQLA (e.g., increased /reverse repo) and transactions just outside the LCR 30-day calculation window.

Objective: Determine whether net deposit outflow projections are calculated in an accurate manner that complies with the U.S. LCR requirements.⁴⁷

- 1. Assess the bank's methodology to identify and measure operational excess deposits (e.g., nonoperational deposits residing in operational accounts). 48 Consider the following:
 - The adequacy of processes to identify operational deposits.⁴⁹
 - Whether the bank's methodology is premised on a sufficiently granular measurement of changes in client balances and behavior.
 - Whether changes in client behavior are translated into appropriately conservative reclassifications of operational versus nonoperational deposits on an ongoing basis;
 - Whether proven statistical methods for assessing outflow risk of excess deposit balances are available or whether all available data and analytics are applied with conservatism in rationalizing an appropriate methodology.
- 2. Assess the bank's processes used to identify wholesale versus retail deposits across lines of business to ensure the appropriate application of outflow factors and accurate calculation of deposit outflows. Asset management and middle market commercial banking represent key focal points because these lines of business tend to have a mix of wholesale and retail deposits.
- 3. Assess the bank's processes used to delineate wholesale deposit clients as either "financial sector entities" or "nonfinancial sector entities." Consider the following:
 - Whether management correctly applies the definition of a financial sector entity per definitions provided in the LCR rule.
 - Use of industry designation codes and potential limitations.
- 4. Assess the bank's rationale for identification of brokered deposits.

⁴⁷ Refer to 12 CFR 50.32. (Footnote added in version 1.1)

⁴⁸ "Operational deposit" means unsecured wholesale funding or a collateralized deposit that is necessary for the bank to provide operational services as an independent third-party intermediary, agent, or administrator to the wholesale customer or counterparty providing the unsecured wholesale funding or collateralized deposit. To recognize a deposit as an operational deposit for purposes of 12 CFR 50, a bank must comply with the requirements of 12 CFR 50.4(b) with respect to that deposit. (Footnote added in version 1.1)

⁴⁹ Refer to 12 CFR 50.4. (Footnote added in version 1.1)

⁵⁰ "Financial sector entity" means an investment adviser, investment company, pension fund, nonregulated fund, regulated financial company, or identified company. Refer to 12 CFR 50.3. (Footnote added in version 1.1)

⁵¹ For more information, refer to 12 CFR 303, "Filing Procedures," and 12 CFR 337.6, "Brokered Deposits." (Footnote added in version 1.1)

- 5. Assess the bank's treatment of the following:
 - Aggregation of balances for FDIC insurance coverage including beneficial accounts with multiple owners and multicurrency balances.⁵²
 - Methodology for determining the nature of trust accounts and ensuring that appropriate outflow rates are applied.⁵³
 - Identification of trust ledger deposit account (TLDA) programs.⁵⁴

Objective: To determine the accuracy of the LCR calculation based on the "tailoring rule." 55

- 1. Determine the bank's tailoring category.
- 2. Determine whether the bank applies appropriate outflow adjustment percentage to denominator for current tailoring category
- 3. Review risk factors and thresholds relevant to tailoring category LCR assignment
- 4. Assess the bank's processes to monitor its tailoring category.

Objective: Determine whether inflow/outflows are appropriately premised on the contractual nature and maturity profile of individual products consistent with LCR requirements. ⁵⁶

1. Evaluate the bank's processes for determining the maturity for outflows taking into account the earliest contractual maturity and any option that could accelerate the maturity date.

⁵² A covered bank must only consider the customer's U.S. dollar denominated deposit amounts in U.S. branches when determining whether the customer's deposit balance is entirely covered by FDIC deposit insurance. A covered bank should not include foreign retail deposits, which are not covered by FDIC deposit insurance. (Footnote added in version 1.1)

⁵³ Applicable outflow rate would be based on the characteristics of the trust. If the trust has a corporate trustee, such as the covered company in this instance, deposits of the trust would be subject to the unsecured wholesale funding outflow rates set forth in 12 CFR 50.32(h) of the LCR rule, and would depend on whether the entire amount of the deposit is covered by deposit insurance and whether the trust is a consolidated subsidiary of a financial sector entity. (Footnote added in version 1.1)

⁵⁴ In a TLDA, a broker-dealer deposits cash in a bank's trust department consisting of customer funds maintained by the broker-dealer in accordance with U.S. Securities and Exchange Commission Rule 15c3-3. LCR treatment will depend on the relationship of the covered company to the broker-dealer placing the TLDA deposit. If the broker-dealer is not a consolidated subsidiary of the covered company, deposits placed in a TLDA at the covered company would be considered unsecured wholesale funding from a financial sector entity under 12 CFR 50.32(h)(2), or, potentially, as operational deposits under 12 CFR 50.32(h)(3) or (4) for deposits that meet all the requirements of an operational deposit. (Footnote added in version 1.1)

⁵⁵ For more information, refer to OCC Bulletin 2019-52, "Applicability Thresholds for Regulatory Capital and Liquidity Requirements: Final Rule," and 84 Fed. Reg. 59032. (Footnote added in version 1.1)

⁵⁶ Refer to 12 CFR 50.31. (Footnote added in version 1.1)

2. Evaluate the bank's processes for determining the maturity for inflows taking into account the latest possible contractual maturity and any option that could extend the maturity date.

Objective: Determine whether net derivatives cash flow projections are calculated in an accurate manner consistent with the LCR requirements.⁵⁷

- 1. Evaluate the bank's processes for properly identifying and aggregating derivative netting sets under qualifying master netting agreements. 58
- 2. Evaluate the bank's methodologies for projecting and determining the following:
 - Mark-to-market value of derivatives position and associated cash flows over a 30-day horizon.
 - Collateral composition (e.g., level 1 versus level 2).
 - Largest mark-to-market collateral 30-day lookback period in past 24 months as required by the regulation.
 - Identification of excess collateral and appropriate 100 percent outflow if not excluded from eligible HQLA or from other assets that can be rehypothecated.
 - Amount of contractually required collateral not yet posted to counterparties.
 - Impact of collateral substitution from existing collateral posted from counterparties.

Objective: Determine whether management employs sound rationale in the identification and categorization of "credit" and "liquidity" facilities.

1. Assess the bank's approach for determining whether a letter of credit is a credit or liquidity facility.

⁵⁷ 12 CFR 50.32(c). (Footnote added in version 1.1)

⁵⁸ 12 CFR 50.4(a). (Footnote added in version 1.1)

⁵⁹ "Credit facility" means a legally binding agreement to extend funds if requested at a future date, including a general working capital facility such as a revolving credit facility for general corporate or working capital purposes. A credit facility does not include a legally binding written agreement to extend funds at a future date to a counterparty that is made for the purpose of refinancing the debt of the counterparty when it is unable to obtain a primary or anticipated source of funding. Refer to 12 CFR 50.3. (Footnote added in version 1.1)

⁶⁰ A liquidity facility is a legally binding written agreement to extend funds at a future date made for the purpose of refinancing the debt of the counterparty when it is unable to obtain a primary or anticipated source of funding. If a facility has characteristics of both credit and liquidity facilities (i.e., a liquidity tranche and a credit tranche), the entire facility must be classified as a liquidity facility. A commitment to a counterparty to provide funds in the event that long-term debt cannot be issued to replace maturities could potentially meet the definition of a liquidity facility. However, under 12 CFR 32(e), the undrawn amount of a committed liquidity facility is based on, among other things, the amount that could be drawn upon within 30 days under governing agreements. Thus, if a draw on the facility is not possible within 30 days, an outflow rate would not apply. Refer to 12 CFR 50.3. (Footnote added in version 1.1)

- 2. Assess the bank's processes for designating credit and liquidity facility clients as either "financial sector entities" or "non-financial sector entities."
- 3. Assess the bank's ability to "look through" a client relationship and determine whether a facility has been extended to a consolidated subsidiary of a financial institution or special purpose entity.⁶¹

Objective: Determine whether management accurately applies net cash flow factors to credit and liquidity facilities respectively consistent with the final rule.

- 1. Evaluate management's rationale employed for determining whether specific products are "committed credit facilities." 62
- 2. Determine whether sound rationale and support is provided for treatment of credit facilities whereby management has determined that cash inflows should be recognized. ⁶³
- 3. Assess the bank's identification of public sector entity⁶⁴ variable rate demand notes and application of 30 percent outflow.

Objective: Determine whether structured transaction net cash outflows are calculated in a manner consistent with the LCR requirements.

1. Evaluate the bank's treatment of structured transactions for which the bank is a sponsor, but the issuing entity is not consolidated on the bank's balance sheet per generally accepted accounting practices (GAAP).

⁶¹ "Special purpose entity" means a company organized for a specific purpose, the activities of which are significantly limited to those appropriate to accomplish a specific purpose, and the structure of which is intended to isolate the credit risk of the special purpose entity. Refer to 12 CFR 50.3. (Footnote added in version 1.1)

⁶² "Committed: means, with respect to a credit facility or liquidity facility, that under the terms of the legally binding written agreement governing the facility: (1) the bank may not refuse to extend credit or funding; or (2) the bank may refuse to extend credit under the facility (to the extent permitted under applicable law) only upon the satisfaction or occurrence of one or more specified conditions not including change in financial condition of the borrower, customary notice, or administrative conditions. Refer to 12 CFR 50.3. (Footnote added in version 1.1)

⁶³ A bank's inflow amount may include certain payments contractually payable to the bank 30 days or less from the calculation date, as set forth in 12 CFR 50.33; however, the bank's inflow amount may not include a contractual obligation to repay a facility drawdown that has not occurred as of the calculation date because those repayments are not contractually payable to the bank as of the calculation date. (Footnote added in version 1.1)

⁶⁴ "Public sector entity" means a state, local authority, or other governmental subdivision below the U.S. sovereign entity level. Refer to 12 CFR 50.3. (Footnote added in version 1.1)

⁶⁵ Refer to 12 CFR 50.32(b). (Footnote added in version 1.1)

2. Assess the methodology used to determine the maximum contractual amount of funding the bank "may be" required to provide to the issuing entity in 30 days or less.

Objective: Determine whether management has implemented a sufficiently robust/scalable risk reporting infrastructure necessary for LCR calculations.

- 1. Identify any accounts, products, or portfolios not using daily data including tracking and remediation.
- 2. Determine whether any aspect of the bank's LCR calculation deviates from existing internal stress testing processes, controls, and overall infrastructure.
- 3. Evaluate data quality controls including
 - level of automation in feeds.
 - level of automation in reconciliations.
 - areas of significant manual adjustment or reconciliation.

Objective: Perform data quality testing on a sample of transactions to ensure the accuracy of data from source system of origin through to the final LCR calculation.

1. Consider risk-based methods with focus on areas of manual feeds and/or internal audit findings. Refer to the "Sampling Methodologies" booklet of the *Comptroller's Handbook* for more information about sampling.

Net Stable Funding Ratio Examination Procedures

(Section added in version 1.1)

These procedures only apply to banks that are required to compute the NSFR.

Examiners should evaluate the bank's NSFR compliance by assessing the classification and mapping of assets, liabilities, commitments, and derivative transactions. Review the calculation of ASF amount, calculation of RSF amount, disclosures, and overall controls and governance. In addition, monitor changes in the bank's balance sheet and funding structure and monitor NSFR volatility by assessing monthly changes in the bank's funding stability over time.

Objective: To determine the accuracy of the bank's calculation of ASF amount (numerator).

- 1. Review the numerator to assess appropriateness. Consider the adequacy of
 - policies and procedures to classify and map capital and liabilities. Determine whether policies cover
 - classification and mapping of regulatory capital.
 - classification and mapping of retail deposits and brokered deposits.

- classification and mapping of unsecured wholesale funding.
- classification and mapping of secured funding.
- identification, calculation, and assignment of operational deposits.
- processes to calculate residual maturity on liabilities with optionality and assignment to appropriate maturity bucket.
- aggregation and calculation of the total available stable funding amount.

Objective: To determine the accuracy of the bank's calculation of RSF amount (denominator).

- 2. Review the denominator to assess appropriateness. Consider the following:
 - Policies and procedures to classify and map assets and commitments. Review to see whether policies cover
 - classification and mapping of cash, currency, and reserve balances.
 - classification and mapping of HQLA levels 1, 2A, and 2B.
 - classification and mapping of committed credit and liquidity facilities.
 - classification and mapping of secured lending transactions.
 - classification and mapping of retail mortgages based on risk-weight.
 - classification and mapping of retail lending.
 - classification and mapping of lending to financial sector entity.
 - classification and mapping of lending to nonfinancial wholesale.
 - Encumbrance of assets. Determine whether management has
 - identified and monitored encumbered assets.
 - assigned appropriate RSF factors.
 - Processes to calculate residual maturity on assets with optionality and assignment to appropriate maturity bucket.
 - Aggregation and calculation of the total required stable funding amount.

Objective: To determine the accuracy of the bank's calculation of NSFR derivatives amount (denominator).

- 1. Review derivative exposures to determine the accuracy of the bank's calculation. Consider the following:
 - Initial margin posted
 - Type of variation margin posted and received
 - Netting sets
 - Calculation of derivative assets and liabilities pre- and post-variation margin netting
 - Calculation of NSFR derivative asset/liability amount
 - Classification and mapping of derivative amounts to appropriate RSF category
 - Calculation of net derivative asset required stable funding, initial margin required stable funding, and gross derivative liability required stable funding amounts.

Objective: To determine the accuracy of the bank's overall NSFR consolidation and calculation.

- 1. Review the bank's NSFR consolidation, including, as applicable, the
 - calculation of subsidiary available stable amount.
 - calculation of subsidiary required stable amount.
 - calculation of excess available stable funding and written procedures to identify and monitor restrictions on asset transfers.
- 2. Assess the adequacy of the bank's systems, data, and processes to calculate the NSFR.
- 3. Assess the adequacy of the bank's controls, reports, and governance over the NSFR calculation.

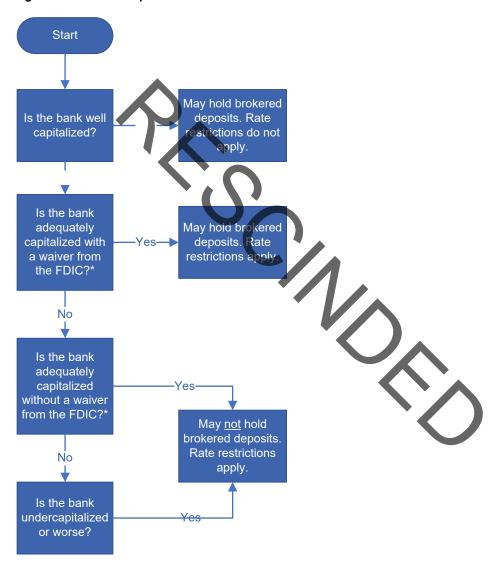


Appendixes

Appendix A: Brokered Deposit Use and Restrictions (Law: 12 USC 1831f, Regulation: 12 CFR 337.6)

(Section updated in version 1.1)

Figure 2: Brokered Deposit Use and Restrictions Flow Chart



^{*} Includes banks that are reclassified "adequately capitalized" for being subject to a capital maintenance provision with a format agreement, cease-and-desist order, capital directive, prompt corrective action directive, or other formal agreement issued by a federal regulator. A board resolution, memorandum of understanding, individual minimum capital ratio, or other informal agreement does not reclassify a well-capitalized bank.

Rate Restrictions

(Section added in version 1.1)

When rate restrictions apply, the bank is subject to a national rate cap and a local market rate cap. The national rate cap rate is the higher of (1) the national rate based on weighting deposits rather than branches (including credit unions) plus 75 basis points, or (2) 120 percent of the current yield on similar U.S. Treasury obligations plus 75 basis points. The U.S. Treasury prong provides that, for nonmaturity deposits, the rate used would be the federal funds rate plus 75 basis points. These rates are calculated and posted by the FDIC on a monthly basis.

The local market cap rate is 90 percent of the highest offered rate in the institution's local market geographic area. A less-than-well-capitalized bank may provide evidence that a bank or credit union with a physical presence in its local market offers a rate on a particular deposit product that is in excess of the national cap rate so the bank can offer 90 percent of that rate. Local market area may include state, county, or metropolitan statistical area where the institution accepts or solicits deposits.

Reciprocal Deposits

(Section added in version 1.1)

Under 12 CFR 337.6(e), a capped amount of reciprocal deposits are not brokered deposits for a bank that

- is well-capitalized and has an outstanding or good composite rating, or
- is adequately capitalized and has a waiver from the FDIC allowing it to take brokered deposits.

The capped amount is the lesser of \$5 billion or 20 percent of liabilities. If a bank falls below well-capitalized or a good composite rating and does not have an FDIC waiver, then the cap becomes the average amount of reciprocal deposits for the prior four quarters. Other key points in of the regulation include the following:

- An outstanding or good composite rating.
- A bank can continue to treat as nonbrokered any *time deposits* it received before a downgrade to a composite 3 or adequately capitalized.
- A well-capitalized bank rated 3 or worse *cannot* get a waiver from the FDIC to keep treating reciprocal deposits as nonbrokered, but an adequately capitalized bank can, regardless of its rating.
- De novo banks cannot benefit from this relief until they get their first composite rating.
- At a bank that is not well-capitalized, the interest rate cap (12 USC 1831f(e)) applies to all deposits, even reciprocal deposits.
- FDIC will measure reciprocal deposit amounts as of the call report date.

Appendix B: Example—Bank Projected Sources and Uses Statement

As of September 30, 20XX, Scenario 1

	Actual			Six month	s projected		
Primary liquidity position	Prior month	1st month	2nd month	3rd month	4th month	5th month	6th month
Fed funds position (purchased or sold) (FFP or FFS)	10	8	5	4	2	(1)	(4)
Sources of funds							
Loans reductions	1	3	5	13	7	8	3
Nonmaturity deposit growth	2	1	1	2	1	0	2
Time deposit growth	1	1	2	0	0	3	2
Borrowing growth	0		0	0	0	0	0
Investment maturities	2	2	3	2	0	0	4
Change in equity	0	0	0	1	0	0	1
Other (including off-balance-sheet)	0	0	0	0	0	0	0
A. Total sources of funds	16	15	16	22	10	10	8
Uses of funds							
Loan growth/funded commitments	2	3	6	14	9	10	5
Nonmaturity deposit reductions	1	2	0	1	1	0	0
Time deposit reduction	2	1		0	0	1	1
Brokered CDs maturing	1	0	1	2	0	0	0
Investment purchases	2	2	2	3	0	1	3
Borrowing reduction	0	2	2	0	1	2	0
Other (including off-balance-sheet)	0	0	0	0	0	0	0
B. Total uses of funds	8	10	12	20	11	14	9
C. Projected cash flow* (A – B)	8	5	4	2	(1)	(4)	(1)
Liquidity coverage ratio (B/C)	2.00	1.50	1.33	1.10	0.91	0.71	0.89

	Actual			Six months	s projected		
Secondary liquidity sources	Prior month	1st month	2nd month	3rd month	4th month	5th month	6th month
Unpledged investments	30	30	30	30	30	30	30
(Available for repo/FHLB advance collateral)							
Unsecured Fed funds lines	5	5	5	5	5	5	5
Brokered CD subject to policy limits	10	10	11	12	12	12	12
FHLB and other borrowing lines	20	20	20	20	20	20	20
Loans available to securitize/sell	10	10	10	10	10	10	10
D. Total secondary sources	75	75	76	77	77	77	77
Capacity coverage ratio (C/D) (secondary sources to projected negative cash flow)	N/A	N/A	N/A	N/A	77	19	77
Total liquidity before Fed discount window borrowing (C + D)	83	80	80	79	76	73	76
Policy limit**	XX	XX	XX	XX	XX	XX	XX
Within policy limits	Yes	Yes	Yes	Yes	Yes	No	Yes

Note: This is a simple example. Banks should tailor the format, level of detail, scenarios, and time periods to best meet their needs. Multiple scenarios may be generated for projected business strategies, rate environments, local and national economic conditions, or cash flow uncertainties.

^{*} This report assumes that monthly projected cash flows roll into FFS or are funded by FFP

^{**} Policy limits should be tailored to the nature and extent of the bank's liquidity risk exposure (e.g., volatile funding dependence, acceptable coverage of potential volatile funding, available capacity to projected cash flow). Examples of volatile funding may include brokered deposits, borrowing lines, and uninsured deposits.

Appendix C: Example—Bank Liquidity Gap Report

12 Months Projected as of September 30, 20XX

	Beg	Over-	Month	0–12	> 12											
Balance sheet	B/S	night	1	2	3	4	5	6	7	8	9	10	11	12	months	months
Assets																
Fed funds sold (FFS)	10	10	0	0	0	0	0	0	0	0	0	0	0	0	10	0
Investment portfolio																
MBS	20	0	0	1	1	0	0	1	0	1	1	0	0	0	5	15
Agency callable	10	0	ø		0	0	0	0	1	0	2	0	0	0	4	6
CMOs	5	0	1	0	0	0	0	0	1	0	0	0	0	0	2	3
Corporate fixed	5	0	0	0	0	0	0	1	0	0	0	0	0	0	1	4
Municipal bonds fixed	10	0	0	0		0	0	1	0	0	0	0	0	1	3	7
Investment portfolio total	60	10	1	2	2	0	0	3	2	1	3	0	0	1	25	35
Loan portfolio																
C&I	30	0	1	2	2	2	2	2	2	0	0	0	2	1	16	14
Commercial mortgage	40	0	1	1	1	2	2	1	0	0	0	3	1	1	13	27
Credit card loans	10	0	0	0	10	0	0	0	0	0	0	0	0	0	10	0
Residential	40	0	1	1	1	2	3	0	1	1	1	2	1	0	14	26
Home equity loans	20	0	0	0	3	0	0	1	0	0	1	0	0	0	5	15
Loan portfolio total	140	0	3	4	17	6	7	4	3	1	2	5	4	2	58	82
Total assets	200	10	4	6	19	6	7	7	5	2	5	5	4	3	83	117

Note: B/S stands for balance sheet. CMO stands for collateralized mortgage obligation. C&I stands for construction and industrial.

Version 1.1

Balance sheet	Beg B/S	Over- night	Month 1	Month 2	Month 3	Month 4	Month 5	Month 6	Month 7	Month 8	Month 9	Month 10	Month 11	Month 12	0–12 months	> 12 months
Liabilities					ı	ı			ı				ı		I	
Retail funding																
DDA	30	0	1	1	1	0	0	1	0	0	1	0	0	1	6	24
MMDA	40	5	0	0	17	0	0	0	0	0	0	0	0	0	22	18
NOW	20	0	2	1	2	0	0	2	0	0	2	0	0	2	11	9
CDs	40	0	2	2	1	3	3	0	1	2	3	1	3	1	22	18
Savings	20	0	1	1	1	0	0	0	0	0	1	1	1	0	6	14
Retail funding total	150	5	6	5	22	3	3	3	1	2	7	2	4	4	67	83
Wholesale funding																
Fed funds purchased/overnight advances	10	10	0	0	0	0	0	0	0	0	0	0	0	0	0	10
Term advance	20	0	0	5	0	0	0	0	0	0	5	0	0	0	10	10
Wholesale funding total	30	10	0	5	0	0	0	0	0	0	5	0	0	0	20	10
Total liabilities	180	25	6	10	22	3	3	3	1	2	17	2	4	4	30	150
Equity	20	0	0	0	0	0	0	0	0	0	0	0	0	0	0	20
Total liabilities & equity	200	25	6	10	22	3	3	3	1	2	17	2	4	4	97	103
Net period gap (deficit)		(15)	(2)	(4)	(3)	3	4	4	4	0	(12)	3	0	(1)		_
Liquidity gap % assets		(80.0)	(0.20)	(1.00)	(0.50)	0.16	0.67	0.57	0.57	0.00	(6.00)	0.60	0.00	(0.25)		
Cumulative gap		(15)	(17)	(21)	(24)	(21)	(17)	(13)	(9)	(9)	(21)	(18)	(18)	(19)		
Cumulative liquidity gap %	assets	-7.5%	-8.5%	-10.5%	-12.0%	-10.5%	-8.5%	-6.5%	-4.5%	-4.5%	-10.5%	-9.0%	-9.0%	-9.5%		
Policy limit		XX	XX	XX	XX	XX	XX	XX	XX	XX	XX	XX	XX	XX		
Policy limit compliance		Yes	Yes	Yes	No	Yes	Yes	Yes								

Note: This is a simple example. Banks should tailor the format, level of account detail, scenarios, and extent of time periods included to best meet their needs.

- This report reflects maturities and expected nonmaturity deposit run-off.
- To improve accuracy, banks should adjust cash flows for repayment and prepayments and nonmaturity behavioral assumptions.
- This report should NOT reflect asset and liability repricing.

Note: DDA stands for demand deposit accounts. MMDA stands for money market demand accounts. NOW stands for negotiable order of withdrawal.

Appendix D: Examples of Liquidity Stress Events, Triggers, and Monitoring Items or Reports

Stress event	Warning trigger(s)	Possible monitoring items or reports
Actual or threatened watch or downgrade to an external credit rating	Rating agency credit watch for potential downgrades; widening credit spreads; rapid decline in stock price	Market watch or rating agency reports; credit spreads stock performance
Actual or anticipated changes in senior or short-term debt ratings	Rating agency downgrades; widening credit spreads; rapid decline in stock price	Debt spreads; stock performance
Significant asset quality deterioration	Deteriorating trend in loan performance; classified loans, nonperforming; and past-due loans	Problem loan trends report; volume and trends in loan sales
Decline in the bank's composite CAMELS rating	Decline in one or more component rating; adverse financial or operational performance; noncompliance with law or regulation	Reports of Examination; violations of law or regulation; trends in matters requiring attention; risk assessments
A prompt corrective action capital downgrade	Decline in regulatory capital levels; change in prompt corrective action category	Capital adequacy report; bank growth; earnings performance
High and consistent operating losses	Significant decline in earnings performance	Overhead trends report; margin and profitability trends
Negative news coverage or public cybersecurity event	Internal issues that could lead to negative news coverage; external cybersecurity event that could lead to negative news coverage; market rumors or concerns that customers have discussed with staff	Local and regional press releases or news articles; consumer advocacy attention or complaints
Rising reputation risks	Increasing compliance or operational risk; violations of law that could result in penalties, fines, or reimbursement (Updated in version 1.1)	Compliance audit reports; customer complaints file; consumer advocacy attention or complaints subpoenas (Updated in version 1.1)
Adverse changes in the costs of significant funding vehicles	Over-reliance on or concentration in traditionally high-cost funding; significant increases in funding costs	Funding source concentration report; funding capacity reports by funding type; trends in cost of funds by type
Inability to access long-term debt	Difficulty in obtaining long-term debt; widening spreads; increased collateral requirements	Reports on alternative funding sources of incremental liquidity including standby emergency sources; credit spreads; liquid assets to pledged assets report
Loss of name acceptance in the credit markets	Reluctance of broker-dealers to show the bank's name in the market	Market watch or rating agency reports; credit spreads; stock performance
Deposit run; rapid redemption of CDs	Increased early redemption of jumbo CDs; significant declines in overall deposits	CD breakage or early redemption report; cash flow projections and run-off reports; vault cash management reports

Stress event	Warning trigger(s)	Possible monitoring items or reports
Inability to access funding lines	Elimination of committed credit lines by counterparties	Collateral management reports; credit spreads; daylight overdrafts and wire transfer activity reports
Inability to securitize assets	Additional or more stringent requirements for securitization documentation or debt issuance; counterparty resistance of off-balance-sheet products or increased margin requirements	Put back or exception reports; securitization performance reports; underwriting standards
Inability to sell assets	Increasing spreads on assets; deterioration in asset market values	Asset spreads; pricing trend analysis; asset impairment reports
Public funds withdrawn; Fed funds or FHLB lines frozen	Reluctance of trust managers, money managers, public entities, and credit-sensitive funds providers to place funds	Contingent funding availability reports; deposit trends; pledging and safekeeping reports
Significant uncontrolled growth outstripping capital and funding	Rapid growth or acquisition; increasing line draws or usage by large local or regional company	Budget variance, operating plan, strategic plan; loan growth analysis by sector, office, officer, or industry; unfunded commitments or draw schedule

Note: This is not a comprehensive list. Liquidity stress events, triggers, and monitoring items and reports should be developed that best reflect banks' funding activities and structure. In addition to banks' specific stress events, banks should identify potential external events that could create a liquidity crisis, including natural disasters and the effect of severe payment systems and capital markets disruption.

Appendix E: Example—Bank Liquidity Contingency Funding Scenarios

Time Period: Three Months as of September 30, 20XX

Primary liquidity position	Actual	Moderate	Severe	Crisis	Comments on assumptions
Fed funds (purchased or sold)	10	1	14	10	
Sources of funds					
Loans reductions		0	0	0	Deterioration in local or national economic conditions
Nonmaturity deposit growth	2	5	2	0	Accelerated gathering until bank's condition affects efforts
Time deposit growth	1 /	10	0	0	Accelerated gathering until bank's condition affects efforts
Borrowing growth	0	5	20	5	Increased securitized borrowings as conditions deteriorate
Investment maturities	2	2	2	2	
Change in equity	0	V	-2	-10	Impact of increasing funding costs and deteriorating earnings performance
Other sources (including off-balance- sheet)	0	0	0	0	
A. Total sources of funds	16	22	36	7	
Uses of funds					
Loan growth	2	2	1	0	Loan fundings decline as financial condition or ability to fund deteriorates
Nonmaturity deposit reductions	1	1	2		Normal and customary; reaction to stress scenarios captured in "Additional Funding Requirements"
Time deposit reduction	2	2	3	3	Normal maturity of insured CDs
Brokered CDs maturing	1	1	1	1	Normal maturity of brokered CDs
Investment increases	2	0	0	0	Inability to acquire new assets
Borrowing reduction	0	0	0	0	Possible bank negotiations with counterparties to alter terms or lengthen advances
Other	0	0	0	0	
B. Total uses of funds	8	6	7	6	
C. Fed funds (period end) (A – B)	8	16	29	1	Initial build-up of liquidity, then resulting decline as scenario worsens

Secondary liquidity position	Actual	Moderate	Severe	Crisis	Comments on assumptions
Additional funding requirements					
Reduction in DDA, NOW, MMDA, savings	0	3	10	20	Retail customer desire to withdraw funds because of deteriorating financial condition or negative press
Reduction in gov't. NOW	0	2	4	5	Municipalities unwillingness to place funds or lack of collateral
Reduction in time	0	3	10	20	Customer concern with bank condition
Reduction in repos, TT&L	0	2	10	15	Customer or counterparty concern with bank condition
D. Total contingent uses	0	10	34	60	
Additional funding sources					
Unpledged investments	30	30	20	5	Sale or repo activity
Unsecured Fed funds lines	5	5	0	0	Initial build-up then inability to attract unsecured funds
Brokered CDs potential within policy and regulatory parameters	10	10	10	0	FDIC or prompt corrective action restriction on brokered deposits
FHLB and other borrowing lines	20	20	10	0	Reflect loss of collateral, increased haircuts, and elimination or freezing of lines
Loans available to securitize or sell	20	20	15	0	Initial funding source, then lack of secondary market acceptance
E. Total secondary sources	85	85	55	5	Determine access to Fed window depending on establishment of line, primary or secondary program status, daylight overdraft status, and extent of pledgeable
Total liquidity before Fed discount	93	91	50	-54	assets.
window borrowing (C – D + E)					Establish and tailor policy limit(s) based upon liquidity risk exposure
Policy target *	XX	XX	XX	XX	Board of directors and senior management. Should develop strategy to address out-of-policy situation
Within policy parameters	Yes	Yes	Yes	No	develop strategy to address out-or-policy situation

Note: This is a simple example. Banks should tailor the format, level of account detail, scenarios, and extent of time periods included to best meet their needs.

Note: TT&L stands for Treasury Tax and Loan.

^{*} Contingency scenarios and policy parameters should be developed and customized to reflect the bank's liquidity risk exposure. Scenarios should reflect continuing deteriorating liquidity position and employ meaningful assumptions regarding potential fund outflows.

Appendix F: Example—Problem Bank—Balance Sheet Trend Report

September 30, 20XX

Time horizon	Period -5	Period -4	Period -3	Period -2	Period -1	Current period	Period +1	Period +2	Period +3	Period +4	Period +5
Balance sheet	<u> </u>		•	•	•	•		•			
Cash and due from	0	0	0	0	0	0	0	0	0	0	0
FFS	0	0	0	0	0	0	0	0	0	0	0
Securities	0	0	0	0	0	0	0	0	0	0	0
Loans	0	0	0	0	0	0	0	0	0	0	0
ALLL	0	0	0	0	0	0	0	0	0	0	0
Other assets (detail)	0	0	0	0	0	0	0	0	0	0	0
Total assets	0	0	0	0	0	0	0	0	0	0	0
DDAs	0	0	0	0	0	0	0	0	0	0	0
MMDAs/NOW	0	0	0	0	0	0	0	0	0	0	0
Savings	0	0	0	0	0	0	0	0	0	0	0
CDs	0	0	0	Ŏ.	0	0	0	0	0	0	0
Other (detail)	0	0	0	0	0	0	0	0	0	0	0
Total deposits	0	0	0	0	0	0	0	0	0	0	0
FFPs & repos	0	0	0	0	0	0	0	0	0	0	0
FHLB	0	0	0	0	0	0	0	0	0	0	0
Other (detail)	0	0	0	0	0	0	0	0	0	0	0
Total other liabilities	0	0	0	0	0	0	0	0	0	0	0
Total liabilities	0	0	0	0	0	0	0	0	0	0	0

Comments and assumptions:

Note: ALLL stands for allowance for loan and lease losses.

Appendix G: Example—Problem Bank—Summary of Available Liquidity Report

September 30, 20XX

Time horizon	Period -5	Period -4	Period -3	Period -2	Period -1	Current period	Period +1	Period +2	Period +3	Period +4	Period +5
Summary of available liquidity	,										
Cash and due from (net of operating requirements)	0	6	0	0	0	0	0	0	0	0	0
Fed funds sold	0	0	0	0	0	0	0	0	0	0	0
Repos (sold)	0	0	0	0	0	0	0	0	0	0	0
FHLB line (fully secured)	0	0	9	0	0	0	0	0	0	0	0
Less: outstanding	0	0	0	0	0	0	0	0	0	0	0
Other borrowing lines (fully secured)	0	0	0		0	0	0	0	0	0	0
Less: outstanding	0	0	0	0	0	0	0	0	0	0	0
Available securities (market value)	0	0	0	0	0	0	0	0	0	0	0
Other (detail)	0	0	0	0	0	0	0	0	0	0	0
Total	0	0	0	0	0	0	0	0	0	0	0
Less:	0	0	0	0	0	0	0	0	0	0	0
Reserve requirement	0	0	0	0	0	0	0	0	0	0	0
TT&L	0	0	0	0	0	0	0	0	0	0	0
Minimum balance requirements	0	0	0	0	0	0		0	0	0	0
Other (detail)	0	0	0	0	0	0	0	0	0	0	0
Total	0	0	0	0	0	0	0	0	0	0	0
Total available liquidity	0	0	0	0	0	0	0	0	0	0	0

Time horizon	Period -5	Period -4	Period -3	Period -2	Period -1	Current period	Period +1	Period +2	Period +3	Period +4	Period +5
Sensitive funding					<u> </u>				<u> </u>	<u> </u>	
CDs > \$250,000	0	0	0	0	0	0	0	0	0	0	0
DDAs > \$250,000	0	0	0	0	0	0	0	0	0	0	0
Savings > \$250,000	0	0	0	0	0	0	0	0	0	0	0
MMDAs > \$250,000	0	0	0	0	0	0	0	0	0	0	0
Other sensitive depositors (detail)	0	O	0	0	0	0	0	0	0	0	0
Brokered deposits (including CDARS)	0	0	0	0	0	0	0	0	0	0	0
Deposits gathered via listing service	0	0	0	0	0	0	0	0	0	0	0
Public funds (secured)	0	0	0	0	0	0	0	0	0	0	0
Public funds (unsecured)	0	0	0	0	0	0	0	0	0	0	0
Other large depositors (> x% of total deposits)	0	0	0	0	0	0	0	0	0	0	0
Other uninsured deposits (> x% of total deposits)	0	0	0	0	0	0	0	0	0	0	0
Other sensitive funds providers (detail)	0	0	0	0	0	0	0	0	0	0	0
Total sensitive funding	0	0	0	0	0	0	0	0	0	0	0
Available liquidity as a % of deposits	0.00%	0.00%	0.00%	0.00%	0.00%	0.00%	0.00%	0.00%	0.00%	0.00%	0.00%
Available liquidity as a % of sensitive funding	0.00%	0.00%	0.00%	0.00%	0.00%	0.00%	0.00%	0.00%	0.00%	0.00%	0.00%
Available liquidity as a % of	0.00%	0.00%	0.00%	0.00%	0.00%	0.00%	0.00%	0.00%	0.00%	0.00%	0.00%

Note: CDARS stands for Certificate of Deposit Account Registry Service.

Appendix H: Example—Problem Bank—Cash Flow Trend Report

September 30, 20XX, Reported in (000s)

Time horizon	Period -5	Period -4	Period -3	Period -2	Period -1	Current period	Period +1	Period +2	Period +3	Period +4	Period +5
Sources of funds from operat	ions										
Loan collections (P&I)	0	0	0	0	0	0	0	0	0	0	0
Loan sale activities	0	0	0	0	0	0	0	0	0	0	0
Investment collections (P&I)	0	0	0	0	0	0	0	0	0	0	0
Investment/asset sales	0	0	0	0	0	0	0	0	0	0	0
Other operating source of funds	0	0		0	0	0	0	0	0	0	0
Use of funds from operations	•	•			•	1		•	•	•	•
Loan originations	0	0	0	0	0	0	0	0	0	0	0
Investment/asset purchases	0	0	0	0	0	0	0	0	0	0	0
Operating and interest expense	0	0	0	0	0	0	0	0	0	0	0
Other operating use of funds	0	0	0	0	0	0	0	0	0	0	0
Wire transfer activity (not reported elsewhere)	0	0	0	0	0	0	0	0	0	0	0
Total net cash flow from operations	0	0	0	0	0	0	0	0	0	0	0
Net deposit activity						< /					
Net change in demand deposits											
Net change in brokered deposits											
Brokered deposit maturities											
Net deposit activity											
Net operations and deposit funds											

Note: P&I stands for principal and interest.

Reported in (000s)

Time horizon	Period -5	Period -4	Period -3	Period -2	Period −1	Current period	Period +1	Period +2	Period +3	Period +4	Period +5
Borrowing maturities											
Federal funds purchased maturities	0	0	0	0	0	0	0	0	0	0	0
Repurchase agreement maturities	0	0	0	0	0	0	0	0	0	0	0
FHLB borrowing maturities	0	0	0	0	0	0	0	0	0	0	0
FRB discount window maturities	0	0	0	0	0	0	0	0	0	0	0
Other borrowing maturities	0	0	0	0	0	0	0	0	0	0	0
Total borrowing maturities	0	0		0	0	0	0	0	0	0	0
Cash needed from financing activities	0	0	0	0	0	0	0	0	0	0	0
Estimated borrowing capacity											
Available balances from federal funds	0	0	0	0	0	0	0	0	0	0	0
Lines of credit	0	0	0	0	0	0	0	0	0	0	0
Brokered CDs	0	0	0	0	0	0	0	0	0	0	0
Available repurchase agreement capacity	0	0	0	0	0	0	0	0	0	0	0
Available FHLB capacity	0	0	0	0	0	0	0	0	0	0	0
Available FRB discount window capacity	0	0	0	0	0	0	0	0	0	0	0
Total estimated borrowing capacity	0	0	0	0	0	0	0	0	0	0	0
Total change in cash	0	0	0	0	0	0	0	0	0	0	0
Beginning cash	0	0	0	0	0	0	0	0	0	0	0
Ending cash	0	0	0	0	0	0	0	0	0	0	0
Other unencumbered, readily marketable assets	0	0	0	0	0	0	0	0	0	0	0

Appendix I: Abbreviations

(Section added in version 1.1)

ALCO asset/liability committee

ALLL allowance for loan and lease losses

ASF available stable funding

B/S balance sheet

BCBS Basel Committee on Banking Supervision

C&I construction and industrial CD certificate of deposit

CDARS Certificate of Deposit Account Registry Service

CFP contingency funding plan
CFR Code of Federal Regulations
CMO collateralized mortgage obligation
CSA covered savings association
DDA demand deposit account

EIC examiner-in-charge

FDIC Federal Deposit Insurance Corporation

FFP Fed funds purchased FFS Fed funds sold

GSE government-sponsored entities HQLA high-quality liquid assets

IRR interest rate risk

LCR liquidity coverage ratio

MBS mortgage-backed security

MIS management information system MMDA money market demand account MSR mortgage servicing rights NOW negotiable order of withdrawal

NSFR net stable funding ratio

OCC Office of the Comptroller of the Currency

P&I principal and interest
PCA prompt corrective action
RSF required stable funding
STWF short-term wholesale funding
TLDA trust ledger deposit account
TT&L Treasury Tax and Loan

USC U.S. Code

References

(Section updated in version 1.1)

Listed references apply to national banks and federal savings associations unless otherwise noted.

Laws

- 12 USC 56, "Prohibition on Withdrawal of Capital; Unearned Dividends" (national banks)
- 12 USC 60, "National Bank Dividends" (national banks)
- 12 USC 371c, "Banking Affiliates"
- 12 USC 1831f, "Brokered Deposits"

Regulations

- 12 CFR 5.55, "Capital Distributions by Federal Savings Associations" (federal savings associations)
- 12 CFR 5, subpart E, "Payment of Dividends by National Banks" (national banks)
- 12 CFR 6, "Prompt Corrective Action"
- 12 CFR 9.10, "Fiduciary Finds Awaiting Investment or Distribution" (national banks)
- 12 CFR 21.21, "Procedures for Monitoring Bank Secrecy Act (BSA) Compliance"
- 12 CFR 50 et seg., "Liquidity Risk Measurement Standards"
- 12 CFR 101, "Covered Savings Associations" (federal savings associations)
- 12 CFR 150.290-320, "Funds Awaiting Investment or Distribution" (federal savings associations)
- 12 CFR 206, "Limitations on Interbank Liabilities (Regulation F)"
- 12 CFR 303, "Filing Procedures"
- 12 CFR 337.6, "Brokered Deposits"
- 31 CFR Chapter X, "Financial Crimes Enforcement Network, Department of the Treasury"

Comptroller's Handbook

- "Asset Securitization" (national banks)
- "Bank Supervision Process"
- "Community Bank Supervision"

Consumer Compliance series

- "Corporate and Risk Governance"
- "Federal Branches and Agencies Supervision"
- "Large Bank Supervision"
- "Sampling Methodologies"

Office of Thrift Supervision Examination Handbook

Section 221, "Asset-Backed Securitization" (federal savings associations)

Issuances

- OCC 2007-21, "Supervision of National Trust Banks: Revised Guidance: Capital and Liquidity"
- OCC Bulletin 2010-13, "Liquidity: Final Interagency Policy Statement on Funding and Liquidity Risk Management"
- OCC Bulletin 2010-16, "Correspondent Concentration Risks"
- OCC Bulletin 2019-31, "Covered Savings Associations Implementation: Covered Savings Associations"
- OCC Bulletin 2019-52, "Applicability Thresholds for Regulatory Capital and Liquidity Requirements: Final Rule"

Basel Committee on Banking Supervision

- "Basel III: International Framework for Liquidity Risk Measurement, Standards, and Monitoring," December 2010 .anagen.
- "Principles for Sound Liquidity Risk Management and Supervision," September 2008

Table of Updates Since Publication

Refer to the "Foreword" booklet of the *Comptroller's Handbook* for more information regarding the OCC's process for updating and revising *Comptroller's Handbook* booklets.

Version 1.0: Published June 8, 2012					
Version number	Date	Reason	Affected pages		
	August 16, 2021	Clarified applicability to federal branches and agencies of foreign banking organizations.	1, 51		
		Clarified applicability to covered savings associations	1		
		Updated for consistency with booklets in the Examination Process series of the Comptroller's Handbook.	1		
		Updated content to reflect examiners as the primary audience.	1, 2, 3–15		
		Clarified supervisory guidance, sound risk management, or legal language.	1, 3, 6–7, 10–12 13, 15, 24–25, 30, 32, 34		
	Changed for consistency with the "Corporate and Risk Governance" booklet of the Comptroller's Handbook.	1, 5, 9			
	Defined highly liquid asset in footnote.	2			
		Changed "institution" to "bank" throughout when referring to OCC-supervised banks.	3		
		Changed for consistency with the "Final Interagency Policy Statement on Funding and Liquidity Risk Management" conveyed by OCC Bulletin 2010-13.	3, 10, 14, 17 21 23,25-26, 31–32		
		Updated for passage of time since Dodd-Frank.	11–14		
		Added references.	6, 11, 13–14, 22 24–25, 28, 30		
		Clarified the role of the bank's board or management.	6, 13, 21		
		Edited for clarity.	7–9, 11, 13–14, 28, 31, 33, 49– 50		
		Added information about each category of risk.	16–20		
		Made changes for 12 CFR 50, "Liquidity Risk Measurement Standards."	34–45, 49, 64– 70		
		Added section for NSFR rule.	45–49, 70–72		
	Placed examination procedures into standard Comptroller's Handbook template format.	49–63			
		Reduced consumer compliance examination procedures and added references to the <i>Consumer Compliance</i> series of the <i>Comptroller's Handbook</i> .	61		
		Updated appendix A figure and text for FDIC update of 12 CFR 337.6 reciprocal deposits.	73–74		
		Updated headings of appendixes B, C, E, F, G, and H to reflect applicability to all banks (previously was national banks).	75–87		
		Replaced the former appendix I with the new appendix I, "Abbreviations," for consistency with the content of the booklet.	88		

	Updated "References" section for consistency with the content of the booklet.	89–90
--	---	-------

